Agriculture & New York State Horse Breeding Development Fund



2014 ammal Report



Table of Contents

Intro Letter	3
Industry comments	4-5
Financials/Accounting	
Cash Flow	6
Net Assets	7
Statement Revenue, Expense	8
State By State Comparison	9
Breeders Purse Earning	10
Dispersal of Fund Money	11-13
4-H Education	14
Driving School	15
Racing Under The Saddle	16
Scholarship Races	17-18
Goshen Museum Grant Funding	19
Ag Calendar	20
Zweig Equine Research	21
Breeders Award Cover	22
Breeders Statistics	23-31
Breeders Awards	32-38
Yearling Sales Reports	39
Harrisburg	40-45
Lexington	46-51

Morrisville	52-54
Advertising and Promotion	55-56
Leaderboard Standings	57
New York Sire Stakes	58-61
Excelsior	62-63
County Fair	64-65
Lead In Stallions	66
Leading Sire of 2-Year-Olds	67
Leading Sire of 3-Year-Olds	68
New York Stallion Rankings	69
National Stallion Rankings	70-80
Back Cover	81
Front Cover Photo: Barbara Livingston	





Agriculture & New York State Horse Breeding Development Fund

1 Broadway Center, Suite 602, Schenectady NY 12305 518-388-0178(p) 518-347-1483(f)

info@nysirestakes.com www.nysirestakes.com www.facebook.com/NYSireStakes www.twitter.com/NYSireStakes

Introduction



The Honorable Andrew M. Cuomo, Governor of the State of New York Members of the New York State Legislature

On behalf of the trustees of the Agriculture and New York State Horse Breeding Development Fund, I am pleased to present the Fund's 2014 Annual Report.

The Agriculture and New York State Horse Breeding Development Fund administers the New York Sire Stakes, the nation's oldest harness racing program of its kind. The Fund's primary mission is to promote and preserve agriculture through the promotion of horse breeding and the conduct of equine research in New York State.

New York ranks among the nation's largest farming states with agriculture being one of our state's leading domestic economic sectors. New York State's unique geography allows the horse breeding industry room to grow and prosper.

Proof of New York State's strong breeding industry is demonstrated by the intense interest in New York-bred yearlings at the 2014 yearling sales. New York-bred yearlings saw more than a 7.5% increase above the national average. New York stallions remained among the highest leading national earners and most sought after by breeders. This is evidenced by the significant increase in numbers of mares bred - 1,678 this year as compared to 1,434 in 2013. This strong demand has allowed New York farms to continue to expand their operations and invest in higher quality bloodstock.

As the demand and quality of New York-bred horses continues to increase, so will the economic and agricultural benefits that the Standardbred breeding and racing industry provides to the State of New York. The Agriculture and New York State Horse Breeding Development Fund will continue to promote and support this progress.

Respectfully submitted.

Industry comments



My beliefs have not altered since last year as I continue to believe that the NY standardbred program, including both the racing and breeding segments, offer horsemen, owners and breeders tremendous opportunities. It remains the top sires stakes program in North America by offering top purses at seven racetracks across the state, which in turn encourages people to breed their mares to NY stallions. Exposure to harness racing and harness racing history at the Harness Racing Museum attracts individuals to become involved in owning and breeding horses. We are targeting our education efforts at 4-H

and local riding clubs to introduce children and adolescents who are interested in horses to the world of harness racing. As I was advised many years ago, if you want to own a horse, own a racehorse that can make you money instead of just costing you -- purse checks pay bills but blue ribbons do not. Standardbreds are one of the most versatile, gregarious, trainable breeds of horse that exists, plus they are reasonably priced and readily available. Owners can participate directly with their horses by jogging and training them themselves.

Janet Terhune, Director, Harness Racing Museum & Hall of Fame

I think the Sire Stakes Program this year was a major success and the introduction of the Excelsior A & B Series was very well received. I had horses racing in all three groups and, as a result, the majority of the yearlings that I bought this year are New York breds. We have a terrific program and I hope we continue in the direction that we have chosen.

Jeff Gural, Owner of Tioga Downs and Vernon Downs

The New York Sire Stakes program is still acknowledged as being one of the best Sire Stakes Programs in North America. Not only does it supply a high level of competitive stakes performers at New York track venues, New York sired individuals continue to excel nationally. In 2014 it is very likely that 2YO pacing Filly of the Year honors will go to NY Sired JK She'salady who remained undefeated in national company.

Refocusing the Breeders Awards to a "residence" only basis has also had a positive impact on New York's Breeding program. I, as well as many of my fellow farm operators, have seen a marked increase in mare "boarding days" due to the 180 residency requirement. This has resulted in an increase in boarding revenues. In addition, many mare owners have chosen not to remove their mares from the state after the residency obligation has been satisfied, but have chosen to become permanent boarders. For Blue Chip Farm this has resulted in the need to construct additional sheds. (Continued on page 5)

Industry comments

(Continued from page 4) The 2015 season should be an exciting one as there are a number of young New York stallions whose offspring will be making their debuts on the track or in the auction ring. To ensure their success the New York Sire Stakes program needs to continue to focus on supporting the Breeders' agriculture commitment with a strong racing/purse structure as well as rewarding those mare owners who chose to breed and board in the Empire state.



Jean Brown, Vice President, General Manager, Blue Chip Farm

I am the publisher of Harness Racing Update, an industry newsletter that is read regularly by the majority of the most influential people in the business. Though I am not an owner, trainer or breeder I feel that through my work I have a very good feel for the pulse of the industry. I believe the New York standardbred breeding industry has a lot to be proud of. Though there are many great farms and outstanding breeders in the state New Yorkers are going up against an industry giant in Hannover Shoe Farms in Pennsylvania. Hanover is the New York Yankees of the harness breeding industry and they are, more often than not, able to attract the sport's best stallions. Yet, New York more than holds its own against Pennsylvania.

At this year's two top yearling sales, Harrisburg and Lexington, New Yorker Credit Winner led all trotting sires as his offspring sold for an average of \$68,545. On the pacing side, among sires who had 50 or more yearlings go through the sales ring, New York sires Art Major and Bettor's Delight came in second and third, respectively, in terms of average sale price. The only horse to beat them was Somebeachsomewhere.

There's no one ingredient when it comes to being successful, but hard work is certainly part of the equation. From my observations, the people responsible for running and promoting the New York bred programs and sire stakes simply try harder than the competition. They promote the New York bred, they show up at industry events and even their little touches like handing a winning owner or trainer a New York Sires Stakes baseball hat go a long way. I don't see the same efforts from their competition in Pennsylvania, Ontario or New Jersey.

My one concern, and this is not just for the New York bred program but for the entire industry, is that there are not enough owners out there and the same dozen or so people are always the ones buying the most expensive yearlings. That leads to deflated prices, particularly when many of the owners form partnerships when going after a yearling rather than bidding against one another.

The sport badly needs new blood on the ownership side and I would hope that more energies can be devoted toward that goal.

Bill Finley

Statement of Cash Flows

	Year Ended* Dec 31, 2014	Year Ended Dec 31, 2013
CASH FLOWS FROM OPERATING ACTIVITES		
Cash received from handle, breakage, VLTs & other Fees	\$16,347,750	\$16,966,050
Cash received from interest on cash & cash equivalents	\$13,826	\$12,781
Cash received from other income	\$92,768	\$5
Cash payments for racetrack purses	\$(13,224,000)	\$(15,115,773)
Cash payments for state, county, & town fair purses	\$(1,007,750)	\$(1,009,655)
Cash payments for breeders awards	\$(716,448)	\$(1,000,096)
Cash payments for general & administrative expenses	\$(698,132)	\$(894,622)
Cash payments for Zweig Memorial Fund	\$(296,363)	\$(352,439)
Cash payments for county fair repairs	\$(76,575)	\$(66,754)
Cash payments for grants	\$(70,400)	\$(50,000)
Cash payments for 4-H standardbred development	\$(76,835)	\$(75,723)
NET CASH PROVIDED BY OPERATING ACTIVITIES	\$287,841	\$(1,586,226)
CASH & CASH EQUIVALENTS AT BEGINNING OF YEAR	\$7,246,027	\$8,351,580
RECONCILIATION OF CHANGES IN NET ASSETS TO NET CASH PROVIDE	D BY OPERATING AC	TIVITIES
Changes in net assets:		
Adjustments to reconcile changes in net assets	\$287,841	\$(1,586,226)
Changes in handle, breakage, & VLT receivable	\$(449,020)	\$1,720,823
Changes in other accrued liabilities	\$(88,786)	\$(1,323,462)
Changes in net OPEB obligation	\$40,000	\$82,442
Changes in accrued interest receivable	\$0	\$870
NET CASH INCREASE FOR PERIOD	\$(209,964)	\$(1,105,553)
CASH & CASH EQUIVALENTS AT END OF YEAR	\$7,036,063	\$7,246,027

^{*} Preliminary

Statement of Net Assets

ASSETS	Year Ended Dec 31, 2014	Year Ended Dec 31, 2013
CURRENT ASSETS		
Cash and cash equivalents	\$7,036,063	\$7,246,027
Handle, breakage, and VLT receivable	\$2,095,361	\$1,646,341
Accrued interest receivable	\$0	\$0
TOTAL CURRENT ASSETS	\$9,131,423	\$8,892,368
CURRENT LIABILITIES		
State, county & town fair obligations payable	\$30,250	\$24,000
Other accrued liabilities	\$150,161	\$245,197
Deferred revenue	\$0	\$0
TOTAL CURRENT LIABILITIES	\$180,411	\$269,197
NET OPEB OBLIGATION	\$379,930	\$339,930
TOTAL LIABILITIES	\$560,341	\$609,127
NET ASSETS		
Restricted for purses	\$4,226,941	\$5,439,858
Restricted for other purposes	\$3,675,044	\$2,004,327
Unrestricted	\$669,097	\$839,056
TOTAL NET ASSETS	\$8,571,082	\$8,283,241
TOTAL LIABILITIES AND NET ASSETS	\$9,131,423	\$8,892,368

Statement of Revenue, Expenses & Changes in Assets

	Year Ended	Year Ended
OPERATING REVENUES	Dec 31, 2014	Dec 31, 201 3
	* 2.072.744	#2.005.002
Handle and breakage	\$2,873,741	\$2,806,802
Video lottery revenue	\$12,065,628	\$12,614,936
Nomination & sustaining fees	\$1,408,380	\$1,544,312
Interest income	\$13,826 —————	\$12,781 ————
TOTAL OPERATING REVENUES	\$16,361,576	\$16,978,831
EXPENSES		
Racetrack purses	\$14,231,750	\$15,115,773
State, county, & town fair repairs	\$76,575	\$1,076,409
4-H standardbred development grants	\$147,235	\$125,723
Zweig Memorial Fund	\$296,363	\$352,439
General and administrative	\$698,132	\$894,622
Breeders awards	\$716,448	\$1,000,096
TOTAL OPERATING EXPENSES	\$16,166,503	\$18,565,062
OPERATING INCOME	\$195,073	\$(1,586,231)
OTHER INCOME	\$92,768	\$5
CHANGES IN NET ASSETS	\$287,841	\$(1,586,226)
Net assets at beginning of year	\$8,283,241	\$9,869,467
NET ASSETS AT END OF YEAR	\$8,571,082	\$8,283,241

2014 State-By-State Purse-Distribution/Breeders' Award Comparison

	New York*	Pennsylvania	Ohio	Indiana	Ontario
Purse Distribution	\$15,349,793*	\$18,500,443	\$6,079,045	\$11,217,000	\$15,830,000
Sire Stakes	\$8,240,000	\$8,507,071	\$3,115,000	\$8,740,000	\$8,340,000
2yo	\$3,910,000	\$4,416,560	\$1,650,000	\$1,420,000	\$4,200,000
Зуо	\$4,330,000	\$4,090,511	\$1,465,000	\$1,288,000	\$4,140,000
Finals	\$1,800,000	\$2,080,000	\$1,600,000	\$5,952,000*	\$2,000,000
2yos	\$900,000	\$1,070,000	\$800,000	\$2,876,000	\$1,000,000
3yos	\$900,000	\$980,000	\$800,000	\$2,876,000	\$1,000,000
Excelsiors	\$2,922,000	\$3,040,000	No Equivalent	No equivalent	\$5,090,000
2yos	\$1,608,000	\$1,520,000	No Equivalent	No equivalent	\$2,698,000
3yos	\$1,314,000	\$1,520,000	No Equivalent	No equivalent	\$2,392,000
Finals	\$360,000	\$320,000	No Equivalent	No equivalent	\$400,000
County Fairs	\$448,000	\$1,518,326	\$2,613,787	\$1,326,000	No Equivalent
2yos	\$197,600	\$763,390	\$1,176,204	\$813,000	No Equivalent
3yos	\$250,400	\$754,936	\$1,437,583	\$513,000	No Equivalent
Finals	\$80,000	\$200,000	No Equivalent	\$304,000*	No Equivalent
2yos	\$40,000	\$100,000	No Equivalent	\$152,000	No Equivalent
3yos	\$40,000	\$100,000	No Equivalent	\$152,000	No Equivalent
Late Closers for 3yrs -	•		,	\$847,500	•
# of registered Stallion		82	168	88	46
., or registered stamo		- 02	100		

^{*} NY includes starting fees

^{*}IN includes Consolations

Agriculture & New York State Horse Breeding Development Fund 2014 Purses Paid

Racetrack	Sire Stakes 2 Year Olds	Sire Stakes 3 Year Olds		Excelsior 3 Year Olds	Overnight	Total
Batavia Downs	\$380,000	\$420,000	\$186,000	\$132,000		\$1,118,000
Buffalo Raceway	\$380,000	\$420,000	\$144,000	\$132,000		\$1,076,000
Monticello Raceway (1)	\$420,000	\$460,000	\$210,000	\$156,000		\$1,246,000
Saratoga Raceway	\$570,000	\$630,000	\$228,000	\$186,000		\$1,614,000
Tioga Downs (2)	\$380,000	\$420,000	\$204,000	\$192,000		\$1,196,000
Vernon Downs (3)	\$380,000	\$420,000	\$378,000	\$354,000		\$1,532,000
Yonkers Raceway (4)	\$2,300,000	\$2,460,000	\$438,000	\$342,000		\$5,540,000
Track Subtotal	\$4,810,000	\$5,230,000	\$1,788,000	\$1,494,000	\$	513,322,000

Other

Grand Total				
Other Subtotal	\$237,600	\$490,400	\$132,000	\$860,000
County Fair	\$237,600	\$290,400		\$528,000
State Fair at Goshen			\$132,000	\$132,000
Empire Breeders Classic		\$200,000		\$200,000

⁽¹⁾ Includes County Fair finals

⁽²⁾ Includes State Fair races

⁽³⁾ Includes Excelsior Finals (\$360,000) and State Fair races

⁽⁴⁾ Includes NYSS Finals (\$1,800,000)

Dispersal of Fund Money 2014

The Agriculture and New York State Horse Breeding Development Fund's disperses money through:

- A) County-and town-fair reimbursements for property improvement (maximum \$6,000) and racing administration (maximum \$2,000, totaling a maximum of \$8,000 per fair) is limited to those 22 fairs that conducted a New York Sire Stakes racing program in 2014;
- B) Prize money of \$24,000 allocated to competing horsemen at each of the 22 participating county and town fairs.
- C) Prize money, listed as "Stakes Purses," for upper-echelon races (Sire Stakes and Excelsior events). This money was distributed to the seven pari-mutuel tracks and Goshen. The pari-mutuels are Batavia Downs in Genesee County; Buffalo Raceway in Erie County; Monticello Raceway in Sullivan County; Saratoga Raceway in Saratoga County; Tioga Downs in Tioga County; Vernon Downs in Oneida County, and Yonkers Raceway in Westchester County. Goshen is in Orange County.
- D) Breeders' award money was distributed to the state's horsemen, according to their listed residence.

Western New York

County	Fair Purses	Reimbursements	Stakes Purses	Breeders Awards
Allegany				
Cattaraugus				\$614
Chautauqua	\$24,000	\$7,915		\$38
Erie	\$24,000	\$8,000	\$1,076,000	\$663
Niagara				\$764

Finger Lakes

•				
County	Fair Purses	Reimbursements	Stakes Purses	Breeders Awards
Genesee	\$24,000	\$6,500	\$1,118,000	\$1,959
Livingston *	\$24,000	\$7,675		\$638
Monroe				\$1,210
Ontario				\$7,217
Orleans				
Seneca **	\$24,000	\$6,930		\$225
Wayne	\$24,000	\$7,950		
Wyoming		•		
Yates				\$20,857

^{*}Hemlock Lake Union Ag Society received grant money of \$ 2,500 in 2014.

Southern Tier

County	Fair Purses	Reimbursements	Stakes Purses	Breeders Awards
Broome				\$6,467
Chemung	\$24,000			
Chenango				\$1,518
Afton	\$24,000	\$8,000		
Norwich **	\$24,000			
Delaware				\$447

^{**} Seneca received \$500 in grant money for the RUS program.

Dispersal of Fund Money 2014

County	Fair Purses	Reimbursements	Stakes Purses	Breeders Awards
Schuyler				
Steuben ***	\$24,000			\$5,539
Tioga			\$1,296,000	
Nichols *	\$24,000			
Tompkins *				
Trumansburg *	\$24,000	\$8,000		

^{*}The Zweig Memorial Fund at Cornell University in Ithaca received grant money of \$ 291,462 in 2014.

Central New York

County	Fair Purses	Reimbursements	Stakes Purses	Breeders Awards
Cayuga				\$14,625
Cortland				\$38
Madison *				\$32,748
Onondaga				\$25,145
Oswego	\$24,000			\$353

^{*}The 4-H Foundation received grant money of \$ 76,835 in 2014.

Mohawk Valley

County	Fair Purses	Reimbursements	Stakes Purses	Breeders Awards
Fulton				\$707
Montgomery				\$14
Oneida			\$1,632,000	\$2,567
Boonville	\$24,000			
Otsego *	\$24,000			\$14
Schoharie	\$24,000	\$7,850		

^{*} Otsego \$500 in grant money for the RUS program.

North Country

,				
County	Fair Purses	Reimbursements	Stakes Purses	Breeders Awards
Clinton	\$24,000	\$8,000		\$235
Essex	\$24,000			
Franklin	\$24,000	\$8,000		\$2,526
Jefferson				
Lewis	\$24,000	\$8,000		
St. Lawrence	\$24,000	\$6,500		\$115
	, , , , , , , , , , , , , , , , , , , ,	, , ,		•

Capital Region

County	Fair Purses	Reimbursements	Stakes Purses	Breeders Awards
Albany				\$3,832
Albany/Greene				

^{**} Chenango, Norwich received \$500 in grant money for the RUS program.

^{***} Steuben, Bath received \$500 in grant money for the RUS program.

^{***} Tompkins, Trumansburg received \$1,000 in grant money for the RUS program.

Dispersal of Fund Money 2014

County	Fair Purses	Reimbursements	Stakes Purses	Breeders Awards
Schenectady				
Columbia				\$1,681
Greene				
Saratoga			\$1,614,000	\$26,906
Schenectady				
Rensselaer				\$116
Warren				
Washington				\$16,992

Mid-Hudson

County	Fair Purses	Reimbursements	Stakes Purses	Breeders Awards
Duchess				\$5,242
Orange				\$105,190
Goshen Fair	\$24,000	\$8,000		
*Goshen			\$132,000	
Rockland				
Sullivan	\$80,000		\$1,166,000	\$73
Ulster				\$30,739
Westchester			\$5,540,000	\$18,628

^{*}The Harness Racing Museum in Goshen received a \$50,000 grant from the Fund in 2014.

New York City & Long Island

County	Fair Purses	Reimbursements	Stakes Purses	Breeders Awards
Bronx				
Kings				
Nassau				
Nassau,/Queens &				\$2,838
Suffolk				\$10,467
New York				\$37,274
Richmond				
Suffolk				
Non Resident				\$328,306
Totals	\$608,000	\$107,320	\$13,574,000	\$715,528

^{*}Not all W9 forms have been collected from breeder award recipients as of the date of this report.

^{*} Goshen received \$1,000 in grant money for the RUS program.

^{**} Non-resident Breeders Awards totaled \$328,306.

^{***} For County Fair reimbursements, 14 of the 22 county fairs were reimbursed at the time of this report.

New York State 4-H Program

The Fund contributed \$76,835 for broad-based support to the statewide 4-H program centered at the Cornell Cooperative Extension helping to provide youngsters with careers within the breeding and racing industries. The support received from the New York State Horse Breeding Development Fund is an essential component of the NYS 4-H program and our commitment to provide positive youth development programming to NYS youth. The program has a wide reach in both rural and urban areas and a long track record of extending resources effectively through the Cooperative Extension/4-H system. Participating youth develop skills in all three 4-H mission mandate areas (STEM, Citizenship and Healthy Living) while also learning a great deal about the economic and social impact of the NYS Horse Industry.



The dedicated staff and volunteers involved in this program expose young people to a variety of equine experiences. These include tours of regional harness facilities. Monies from the Fund also help to underwrite costs associated with supplies and training of 4-H staff members. This includes updating educational materials such as books, visual aids and videos.

Standardbred day clinics are another popular feature of the statewide program. Approximately 10 of these clinics are held at farms, county show grounds, local schools or county fairs, while others culminate in a race track tour and a night at the races.

The support from the NYS Horse Breeding Development Fund is a critical component supporting the overall goals of the NYS 4-H Horse Program. In addition, this funding allows us to create a strong partnership with our County based 4-H educators in order to continue to offer four major Statewide 4-H Horse events. The primary objective of the NYS 4-H Horse educational contests is to provide an opportunity for youth enrolled in 4-H horse projects to demonstrate their knowledge of equine related subject matter in a competitive setting where attitudes of friendliness and fairness prevail. It is also hoped that these contests will provide educational experiences for both participants and spectators.



The 16th Annual USTA Standardbred Driving School



The Agriculture and New York State Horse Breeding Development Fund provided a grant to the USTA for \$13,900 to put on the 2014 driving school.

The 16th annual USTA Standardbred Driving School was held June 11-15 in the Goshen, NY area. Put on by the United States Trotting Association, the school teaches students the ins and outs of Standardbred harness racing.

There were 47 registrants for the class of 2014, 18 of which were from the state of New York. Eight of the students were considered advanced students, which meant they had attended one of the previously held USTA Driving Schools.

Students spent each morning at either the Mark Ford Training Center or Goshen Historic Track working in the barn, getting horses ready, doing stalls, cleaning equipment and horses and putting horses away before lunch time.

The trainers that opened up their barns were: Scott Blackler, Amber Buter, Jean Drolet, Mark Ford, Rob Harmon, Ray Schnittker and Brandon Simpson.

Students spent the afternoons in classroom sessions learning training and driving tips from Mark Ford, Ray Schnittker, Lon Frocione, Joe Faraldo, Tyler Buter and Jeff Gregory; equine veterinary care from Dr. Brian MacNamara; and stable management from Kelly Ford and Amber Buter. The nation's leading trainer Ron Burke was the keynote speaker at the welcome reception on the first day of the school.

Students that were considered advanced had the opportunity to go to the racetracks with their respective stables to paddock horses that were in-to-go. Other events for the school included a tour of Blue Chip Farms as well as the Harness Racing Museum and the opportunity to participate in the USTA



Driving School Race at the Goshen matinee on Sunday, June 15th.


The USTA's Regulatory Liaison Kent "Chip" Hastings has overseen the school since its inception in 1999. Expenses for the 2014 school totaled just over \$27,000.

The 17th Annual USTA Standardbred Driving School is currently being planned; dates and location of the school will be announced at the end of November.





NYSS Proud Sponsor of Racing Under-Saddle Fair Series



Congrats to the RUS New York 2014 Fair Series Champion, John-Michael, ridden by Tara Hynes, and to the High Point Rider Winner,
Michelle Crawford with her horse Vassar Hall!



Race Schedule

The schedule for **RUS NY 2014 Fair Series** listed below. For more information, contact us. Participating fairs and the corresponding race dates for the series are confirmed below.

Purses are tentative with the minimum purse listed below as of 6/25/14.

• 7/3 Thursday Goshen Historic Track, Goshen, NY – \$1,000

• 7/10 Thursday Afton Fair, Afton, NY – \$1,000

7/14 Monday Seneca County Fair, Waterloo, NY – \$530
 7/29 Tuesday Otsego County Fair, Morris, NY – \$600 est.

• 8/5 Wednesday Chenango County Fair, Norwich, NY – \$600 est.

• 8/12 Tuesday Steuben County Fair, Bath, NY – \$500 est.

• 8/19 Tuesday Tompkins County Fair, Trumansburg, NY Series Final race — \$2,000 est. plus

20# bucket of Horse Quencher, and embroidered championship cooler from Draper Therapies, and gift basket from Hawthorne Products. Rider gift bags

from our sponsors for all participants.

All of the legs will have prizes awarded to the winner from our sponsors, and races will also have rider gift bags for all participants! We also have a High Point Rider Award to be presented at the final to the rider who has earned the most points, regardless of horse(s) ridden throughout the series.

Scholarship Race Tioga

In 2014, the Agriculture and New York State Horse Breeding Development Fund cosponsored high school student scholarship races. The students are selected by their guidance office staff and then paired with a licensed trainer stabled at a track near their high school. Each track accepts five students.

The students are then taught about the care, training and driving of the horses. The practice sessions are held for five weeks before the actual scholarship race. A large number of the students attend for more than the required number of classes and a number of them have gone on to acquire grooms licenses.

The students compete for \$7,500 in total scholarship money at each track.

This have become a very successful way for the Agriculture and New York State Horse Breeding Development Fund to support higher education and educate young people about the harness horse breeding and racing industries. The local community newspapers write articles and the local television stations also pick up the stories.

Five Local Students to Compete in Tioga Downs Scholarship Race

Five local high school students started to prepare this weekend for the 2014 Tioga Downs Scholarship Race. The scholarship race is set to take place on June 1st, and five local students are each working with a veteran Tioga Downs horseman to learn the basics of horsemanship preparation. After three weekends of preparation, students and their partner horsemen will be racing in a double-seated jog cart during the scholarship race.

The Harness Horse Breeders of New York State and the Southern Tier Harness Horsemen's Association will then be giving out \$8,700 in scholarship money, with the winner earning a \$3,000 scholarship, with prizes for the remaining finishers as well, each earning at least \$1,000. The students



include Shania Shaver of Candor, Kayla Martin of Newark Valley, Megan Vanvorce of Binghamton, Jason Hill of Maine-Endwell, and Rachael Oltmer of Union-Endicott.

Rachael Oltmer wins Tioga Downs Scholarship Race

by James Witherite, Tioga Downs

Nichols, NY --- Rallying from off the pace with a three-wide move, Union-Endicott High School student Rachael Oltmer prevailed in the 2014 Tioga Downs scholarship race, earning a \$3,000 scholarship through her victory with Newyorkjoyants.

Oltmer, teamed with Tioga Downs driver Corey Braden for the non-betting race, moved Newyorkjoyants three-wide at the top of the stretch, moving clear of Ten Yard Penalty (Kayla Martin/Phil Fluet) and What About Brian (Megan Vanvorce/ Mike Deters) to cover the five-eighths-mile race in 1:17.

Ideal Temptation (Jason Hill/Tim Lanpher) and Isthatallyagot (Shania

Shaver/Edgar "Sparky" Clarke) completed the field.
Oltmer will enter the veterinary technician program at SUNY
Canton in the fall.

Thanks to the efforts of the Southern Tier Harness Horsemen's Association, the New York Sire Stakes, and the New York State Agriculture Fund, the Harness Horse Breeders of New York State, all five participating students earned at least \$1,000 in scholarship money

Scholarship Saratoga



Congratulations

Jenna Krupski

Recipient of the 2014

Harness Racing Scholarship



The scholarship was made possible thanks to a collaboration between the Agriculture and New York State Horse Breeding Development Fund, Saratoga Casino and Raceway, and the Saratoga Harness Horseperson's Association. The purpose of the scholarship is to promote interest in and develop a better understanding of the sport of harness racing while helping to support the education of a student in the community.

Jenna, a 2014 graduate of Shenendehowa High, was selected to participate in the scholarship program by her school based on an essay she wrote about her experience with horses and volunteering for a therapeutic riding program. For several weeks earlier this summer, Jenna was a regular at the training stable of Mickey and Cheryl McGivern where she learned about the care and training of harness race horses.

"Through my experience working with the people and horses at the track, I saw how much time and dedication goes into equine athletes", said Jenna. "Careful management and organization are key to being successful. The horses jog in the morning and have a set schedule of bathing, feeding, grooming and exercising. I learned to admire the care and dedication to training and managing a successful harness horse."



Jenna plans to attend SUNY Cobleskill this fall and will major in equine studies. Her long-term goal is to own her own horse facility with a therapeutic riding program for disabled individuals. Scholarship programs are very popular events at other harness tracks in New York State. Many involve an actual race where five students paired with professional drivers in special doubleseated jog carts to compete for scholarship funds. Saratoga Casino and Raceway hopes to be able to expand the scholarship program in the future, to involve more students from more local schools. For more information contact Harness Horse Breeders of NYS at 518-785-5858



Goshen Museum Grant Funding

The support of the Agricultural & New York State Horse Breeding Development Fund is critical to the Harness Racing Museum's efforts to educate the public about harness racing history and the sport itself. The funding provides the means for adequate personnel support and marketing as well as help with postage, educational craft supplies and other department expenses.

Over the last few months, the Education Department has reached out to horse-related venues, riding instructors and farm owners in an effort to discover what educational programs they have for the youth participating at their facilities. Our equine programs

have been designed to take those opportunities to the next level and to expose these students to the thrill of harness horses. More interactive games and team events are offered to encourage new individuals to participate and to encourage those visitors to return for the next level of the program. Programs include in-depth information on nutrition, anatomy, registrations and tattooing, shoeing and equine communication. We are directing youth towards the overall well being and care of horses as well as the activities for youth involvement in the harness industry.

The department sent out several postcard mailings to local preschools and daycare centers encouraging teachers to bring their students for unique, age appropriate programs that aim to foster an understanding for and appreciation of the Standardbred horse. A mailing is currently being prepared to send to hundreds of local preschool and elementary schools as well as home school organizations to highlight the education programs available. We will send a flyer detailing the Museum's fun and educational programs for camps to approximately 250 local summer camps in May, which should result in several camps scheduling tours for July and August, usually with approximately 250 children.

The ongoing development of programs emphasizing harness racing in the sense of sports history and art for middle and high school students is an exciting venture that will provide an avenue to interest age groups that have not yet been approached.

In conclusion, the Education Department has played a significant role in educating, entertaining and promoting harness racing, the Standardbred horse and agriculture in New York State through educational programs, interaction with visitors, providing educational materials for the traveling exhibits and attending numerous outreach programs. We look forward to continuing our efforts to encourage interest in the American Standardbred and its importance to the agricultural interests in the state of its birth.



Agriculture and New York State Horse Breeding Development Fund proud sponsors:



Equine Research



Harry M. Zweig, DVM

The Harry M. Zweig Memorial Fund for Equine Research honors the late Dr. Harry Zweig, a distinguished veterinarian, and his numerous contributions to the state's equine industry. In 1979, by amendment to the pari-mutuel racing and wagering law, the New York State legislature created the Harry M. Zweig Memorial Fund for Equine Research to promote equine research at the Cornell University College of Veterinary Medicine. The Harry M. Zweig Committee was established for the purpose of administering the fund and is composed of individuals in specified state agencies and equine industry positions and others who represent equine breeders, owners, trainers, and veterinarians.

The Fund is proud to support the Harry M. Zweig Memorial Fund for Equine Research. This first-rate research helps to provide protection and preventative planning for the equine industry, which in turn helps to ensure a healthy and positive future for the horse racing industry.

By law the Agriculture and NYS Horse Breeding Development Fund Fund contributes two-percent of its yearly revenue to the equine research fund.

In 2014, the Fund contributed \$291,462 to the equine research fund for a variety of medical research including:

Recipients of the Zweig Fund Equine Research Awards

- \$60,960 to <u>Dr. Dorothy Ainsworth</u> for "Fine Mapping of Candidate Genes Contributing to Equine Left Recurrent Laryngeal Neuropathy(RLN) in Thoroughbred Horses – Phase II"
- \$49,350 to <u>Dr. Robert Gilbert</u> "Effect of Early Pregnancy on Function of the Equine Corpus Luteum"
- \$173,259 to <u>Dr. Alan Nixon</u> for "Evaluation of Lubricin as a New Biotherapeutic for Equine Joint Disease"
- \$50,000 to <u>Dr. Douglas Antczak</u> with Rebecca Tallmadge and Nikolaus Osterrieder for "T-cell Mediated Immunity and Vaccine Development in Horses"
- \$67,000 to <u>Dr. Thomas Divers with Dr. Bud Tennant</u>

- for "Etiology and Prevention of Equine Serum Hepatitis (Theiler's Disease)"
- \$88,499 to <u>Dr. Bettina Wagner with Gillian Perkins</u> for "Innate Immune Mechanisms and T-cell Responses to Equine Herpesvirus Type 1 in Latently Infected and Naïve Horses"
- \$52,696 to <u>Dr. Lisa Fortier</u> for "Cellular Biomarkers of Early Cartilage Injury Measured in vivo with Multiphoton Imaging"
- \$162,786 to <u>Dr. Bettina Wagner</u> for "A Novel Strategy to Boost Antibody Production to EHV-1 in Neonates"
- \$10,000 to <u>Dr. Rolfe Radcliffe</u> for "En Bloc Removal of Intravascular Thrombi via an Extracorporeal Bypass Circuit in Experimentally Induced Jugular Thrombosis in Horses"

2014 Breeders' Awards Program

Performance Based Program

The performance based program provides awards at all levels of the New York Sire Stakes Racing Program. Eligible recipients are those individuals or farms who bred a money-earning horse that raced in the NYSS Program.

In 2014, 360 breeders shared a total of \$350,000 in performance-based Breeders' Awards. Payments to the breeder of each horse are calculated based upon a preset breeders' awards formula that is established by the Development Fund at the end of each purse year. The formula is calculated on NYSS gross purses and allocates breeders' awards in descending amounts based on monies won for finish positions one through five.

Due to the nature in which the Development Fund receives its funding, the award amounts available each year depend upon the Fund's actual revenue.

Residency Based Program

To be eligible for residency bonus awards, breeders must certify that the mare has resided in New York State for 180 continuous days in the year bred. The mare must be bred to a NY registered stallion resulting in a New York-bred

foal. A Residency Bonus is awarded to breeders whose resident mares' progeny race in the NYSS as a two-and/or three-year-old and finish in positions one through five. The total residency pool distributed for 2014 was \$350,000.

The breeders awards program will be shifting to an all residency based awards system. The transition will be as follows:

For all foals born in 2014 or earlier, all funds available for breeder's awards will be split into two equal pools of money. One pool of money will be for performance based awards with no residency requirements and the other will be for performance based awards with residency requirements. Resident horses will be eligible to earn money from both pools.

The mares of the NY-sired foals of 2015 and subsequent years will have to obtain "residency status" in order for the breeder of record to earn any New York breeder's awards.

Beginning with mares bred to New York registered stallions in 2014 (foals of 2015) breeders awards will be paid only for foals of "resident" mares. Mares must spend at least 180 continuous days in New York in each calendar year that they are bred to a registered NY stallion. This will make them eligible as "resident" mares for breeders awards purposes. These resident breeder's awards will be paid based on a percentage of performance earnings. Residency declaration forms must be filed each calendar year to establish and/or retain resident status.

Participating broodmares, stallions and yearlings in the New York Sire Stakes

Year	Mares Bred	Registered Stallions	Nominated Yearlings	Year	Mares Bred	Registered Stallions	Nominated Yearlings
2014	1,678	60	791	1988	2,777	226	1,677
2013	1,434	60	960	1987	2,768	221	1,735
2012	1,403	65	939	1986	3,118	207	2,075
2011	1,613	69	1,108	1985	3,310	246	2,167
2010	1,585	69	1,064	1984	3,794	245	2,252
2009	1,820	78	1,285	1983	4,030	280	2,352
2008	1,833	86	973	1982	4,162	260	2,153
2007	2,173	93	961	1981	4,202	230	1,647
2006	1,687	96	1,231	1980	3,750	230	1,356
2005	1,718	125	1,118	1979	3,028	230	1,233
2004	2,309	125	1,144	1978	2,601	231	1,335
2003	2,022	121	672	1977	2,460	230	1,348
2002	1,988	120	604	1976	2,750	244	1,270
2001	1,293	101	648	1975	2,719	247	1,374
2000	1,108	111	524	1974	2,896	230	1,388
1999	1,070	118	750	1973	3,063	277	1,582
1998	1,063	104	776	1972	3,439	288	1,518
1997	1,288	105	662	1971	3,823	333	1,489
1996	1,500	126	670	1970	4,020	264	1,557
1995	1,333	140	1,046	1969	4,018	271	1,235
1994	1,525	147	1,385	1968	3,713	240	1,040
1993	2,104	163	1,696	1967	2,851	198	752
1992	2,571	191	1,791	1966	2,187	197	654
1991	2,990	206	1,445	1965	1,554	193	588
1990	3,148	218	1,653	1964	1,518	174	521
1989	2,588	213	1,502			l mares bred, ie. m yearlings in 2014	ares bred in

2014 NYSS Breeders — Top Earners

Breeder of Record	2014 Race Earnings
Hanover Shoe Farms Inc.	\$1,450,918.89
Winbak Farm	\$1,031,787.04
Blue Chip Bloodstock Inc.	\$671,903.92
Brittany Farms	\$466,163.35
Stewart, Steve	\$402,621.38
Hertrich III, Fredrick	\$369,854.42
Kentuckiana Farms Gen Par	\$307,521.98
Morrisville Col Fdn Inc.	\$301,120.11
Fair Winds Farm Inc.	\$278,620.50
White Birch Farm	\$274,621.80
Little E LLC.	\$273,605.50
Pratt, Kathleen	\$259,446.50
Jones, Steve	\$255,804.67
Firmstone, David	\$230,895.61
Bloodstock Farm & Stables	\$229,891.75
Tucker, Robert A.	\$226,116.55
Newman, Robert	\$214,925.78
Riverview Farms	\$201,325.28
Joie De Vie Farm LLC.	\$189,368.00
Crawford, Albert	\$188,823.30
Stirling Brook Farms Inc.	\$188,111.00
Zabielski, Kimberley	\$185,292.00
Southwind Farm	\$178,384.50
Perretti Farms	\$174,070.50
Peter Pan Stables Inc.	\$173,756.00
Smith, Lawrence S.	\$170,627.00
Twinbrook Limited	\$167,227.50
Tanah Merah Farms LLC.	\$161,902.00
Campbell Jr., Raymond W.J.	\$154,377.72
Martinez II, Ernest	\$152,339.53
Cone, Claudean	\$150,273.25
Bulletproof Enterprises	\$146,581.92
Estate of George F. Hempt Trust	\$131,519.92
4 Rose Stable	\$123,545.00
Lindy Racing Stable	\$123,453.25
Valley High Stable	\$121,738.34
Big Als Stables Inc.	\$110,851.80
John Grasso Stable Inc	\$109,916.36
Stonegate Standardbreds Farms Inc.	\$109,401.25

Breeder of Record	2014 Race Earnings
Schnittker, Ray	\$108,035.90
Daley, Ann-Mari	\$99,294.00
KR Breeding LLC.	\$79,231.93
Diamond Creek Farm LLC.	\$78,808.92
Avritt Sr., James L.	\$78,561.30
Rock N Roll Stable	\$75,472.78
Sears, Jay	\$72,822.11
Bokman, Henry	\$72,610.00
Jesmeral Stable	\$70,802.6
Stein Racing Stable Inc.	\$68,056.9
AV & Son Bloodstock LLC.	\$66,873.0
Flintlock Farm Inc.	\$66,785.9
Nichol, Mac T.	\$65,971.9
Fam Alber Horse Racing LLC.	\$65,274.2
3 Brothers Stables	\$65,254.5
Camara, Louie	\$62,656.7
Stoltzfus, Samuel	\$59,973.0
AC Crawford Futures Ltd.	\$58,718.0
Meinzinger, Mathias	\$57,209.0
Adam Victor & Son Stble LLC.	\$56,557.0
ACL Stuteri AB	\$55,003.3
Moni Market Breeders	\$54,976.0
Donovan, W. J.	\$53,770.7
Paquet, Jamie	\$53,337.1
Classic Equine OY	\$52,586.0
Kindergarten Stud Inc.	\$52,147.0
Concord Stud Farm LLC.	\$47,834.5
Long, Charlene	\$46,485.0
Houle, Jean-Pierre	\$46,432.1
Silver Linden Farms	\$45,978.7
LST Stables	\$44,999.0
Walnut Hall Stock Farm	\$44,820.0
Bonafield, Ross	\$43,160.9
Let It Ride Stable	\$43,070.1
Hart, Kevin	\$41,876.0
Pratt Jr., Norval	\$39,285.5
Wilt, Michael	\$38,489.8
Polansky, Michael	\$38,169.00
Parisi, Michael A.	\$37,264.00
Dobbins, Roy D.	\$37,012.5
Flynn, Joseph	\$35,990.00
Goldfinger Enterprises	\$35,750.7
Brady, Robert	\$35,431.50

Breeder of Record	2014 Race Earnings
Lohmeyer, Edward	\$35,367.19
Hamather, Robert	\$34,338.84
Dunroven Stud LLC.	\$33,834.00
Buckner, Leonard	\$33,702.79
Higgins, Linwood	\$33,554.00
Wyatt, Jason Alan	\$33,525.00
Jacobs, Kenneth E.	\$31,710.00
Salt Hill Farm Ltd.	\$31,217.30
Creative Racing Stb Co.	\$30,902.65
Newman Racing Stable	\$30,445.50
Bullukian, George	\$30,389.16
Stall Trot Inc.	\$30,384.50
Kruszelnicki, Fred	\$27,914.00
Kurzrok, Eugene	\$27,766.64
Steuben Farms	\$27,336.50
Ward, McLain	\$27,022.05
Allister Stables LLC.	\$26,813.75
Misshula, Elliot	\$26,646.00
D'Elegance Stable IX	\$26,157.94
Cherry Hill Farm	\$25,699.50
Perretti Racing Stable LLC.	\$25,320.25
Robert Rosenheim Stbs Ltd.	\$25,267.00
Howard Stables	\$24,645.75
Morse, Francis F.E.	\$24,640.00
Fontaine, Paul A.	\$24,216.00
Crevani Farms	\$23,970.28
Davino, Joseph	\$23,645.00
Paradise Farm Of New York	\$23,422.50
Dey III, Stephen P.	\$23,220.04
Knox Services Inc.	\$22,100.00
Mulligan, William	\$21,967.92
Steiner Stock Farm	\$21,723.50
Katz, Mary	\$21,125.00
Martinelli Sr., Joseph	\$20,758.96
Turner, Judy	\$20,660.00
Greenfield, R. Kevin	\$20,259.00
Doug Ackerman Stables Inc.	\$20,072.50
Connor, Jennifer	\$19,702.08
Dillion, Thomas	\$19,505.36
Bechtel, Garth	\$19,500.00
Connor, Janice	\$19,493.00
Dragon Tales Farm Inc.	\$19,263.50
Key, Robert	\$19,036.00

Breeder of Record	2014 Race Earnin
Hammond, Guy R.	\$18,814
Berry Stables	\$18,388
Redmak Enterprises LLC.	\$18,007
Horowitz, Robert	\$17,905
Perry, Joann	\$17,891
Ross, Alfred	\$17,543
Brooks, Robert A.	\$16,808
M. Biasuzzi Stable Inc	\$16,803
Order By Stable	\$16,090
Takter, Christina	\$15,274
Weed, Millard Kenneth	\$15,128
Beechwood Acres	\$15,026
Davis, Fletcher A.	\$14,906
Dumain, Larry	\$14,553
LaPage, Donald	\$14,437
Whitaker, Lewis	\$13,959
DiNova, Carla Marie	\$13,525
Arden Homestead Stable	\$13,111
Turner, R.L.	\$13,091
awton, Dale	\$13,083
Noodward, Michael	\$13,058
Odds on Nourrir	\$12,813
Shantal, Erin Marie	\$12,574
Williams, Russell	\$12,422
Liebowitz, Kalman Saul	\$12,326
Ramsey, Lori Ann	\$12,129
Deak, Wanda	\$12,116
Miller, Daniel	\$11,900
Crevani, Stephen	\$11,562
Roll The Dice Stable	\$11,433
Houghtaling, Ronald	\$11,360
Crawford, Patricia	\$11,342
Feely, Francis	\$11,214
-abian, Andrew	\$11,062
Deo Volente Farms LLC.	\$10,974
Mindee B LLC.	\$10,937
White, Bernard	\$10,780
Purple Haze Stables LLC.	\$10,746
Villiams, Krista	\$10,689
van Alstyne, Todd M.	\$10,553
Morrison, Joanne	\$10,379
Arrigo, Libertine	\$10,135
Quantum Farms Corp	\$10,092

Breeder of Record	2014 Race Earnings
Anatolia Racing Stb Inc.	\$10,053.00
LMN Bred Stables Inc	\$9,807.00
Jetset Stable	\$9,629.50
Robert Mcintosh Stables Inc.	\$9,608.00
Standardbred Equities LLC.	\$9,468.65
Fiddler's Creek Stables LLC.	\$9,316.50
Sophia Stable	\$9,278.50
Gartland, Matthew	\$9,229.55
Eckburg, Jeffrey	\$9,187.92
East Creek Stable	\$9,102.00
Denim Stable	\$9,057.50
Andrew, Michael	\$9,030.00
Sternberg, Martin	\$8,836.00
Delarm, William	\$8,605.00
Pirinea, Joseph	\$8,598.00
Slowey, Robert	\$8,555.00
Meinwald, Carolyn	\$8,527.00
Two Peas In A Pod Stable	\$8,435.75
Dahlquist, Gosta	\$8,039.00
W Springtime Racing Stable	\$7,831.00
Rooney, Timothy	\$7,787.50
Woogen, Scott D.	\$7,503.92
Z Tam Stables LLC.	\$7,343.75
Keller III, Charles	\$7,314.50
Sauve, Earl	\$7,286.00
Stalbaum, Larry	\$7,286.00
Sixt, John O.	\$7,132.50
Roemer, Guy	\$7,087.00
Caldwell, Fredericka	\$7,063.00
Gestion Mario Audet Inc	\$6,925.00
Ackley, Douglas	\$6,802.50
Millar Farms	\$6,592.00
VAE LLC.	\$6,500.00
Magie, Judy	\$6,350.00
Hogan, Patricia	\$6,263.00
De Ca Sa Stables	\$6,180.00
Danbry Racing Inc.	\$6,164.00
P&J Stables	\$6,117.00
Preston, Margaret M.	\$6,102.50
Spring Haven Farm	\$6,005.00
Marsh, Carol S.	\$5,863.00
Hanson, David C.	\$5,684.00
DeVan, Lawrence	\$5,611.00

Breeder of Record	2014 Race Earnir
Hale, Philip K.	\$5,605
Holt, Betty	\$5,495
Klemencic, Stan	\$5,289
Windsong Stable	\$5,065
Dunn, Myra E.	\$4,938
Miller, Ronald	\$4,852
Stoddard, Sandra L.	\$4,796
Congilose Racing Stb LLC.	\$4,561
Cervantez, Fidencio	\$4,117
Mc Duffee, David	\$4,093
Scharf, David	\$4,068
Prescott, John E.	\$4,017
Benvenuto, Emil	\$3,997
Colosi, Joseph J.	\$3,982
indy Farms of Connecticut	\$3,981
Reisenweaver, Steven	\$3,875
Mersky, Ronald	\$3,849
Grow, H. James	\$3,783
Hopper, Everett	\$3,753
Durkin, Tom J.	\$3,728
Parsimonious Racing Stb	\$3,728
Prince, Adele	\$3,682
Corbeil, Blair	\$3,650
Bluestone Farms LLC.	\$3,630
Crevani, Carole	\$3,489
Millstream Inc.	\$3,400
Birnam Wood Farms	\$3,200
Crivelin, Robert	\$3,117
Semalu Inc.	\$2,972
oconte, Angela	\$2,930
rediani, Hilda	\$2,872
afelice, Anthony	\$2,664
/iola, Ronald	\$2,646
Sarama-Luce, Maryann	\$2,590
uchs, Melvin	\$2,568
Dumain, Deanna	\$2,541
owle, Dale	\$2,498
Cupp, Ted	\$2,494
McEneny, Michelle	\$2,400
Dey, Stephen Perrine	\$2,372
Berger, John	\$2,243
Sauve, Laurier	\$2,214
Nordic Lindy Stable Inc	\$2,180

Breeder of Record	2014 Race Earnings
Ubaudi-gendreau Stables	\$2,149.00
Organ, Steve	\$2,104.00
Schneider, Robert	\$2,039.50
Okusko, Shari	\$1,900.00
Kman, Stephen J.	\$1,844.00
Auerbach, Larry	\$1,816.00
Crawford Farms LLC.	\$1,771.25
Rice, Timothy	\$1,683.00
MacDonald, Michael	\$1,679.2
Hochstetler, Connie	\$1,646.00
Nhite, Barry	\$1,621.00
Fauber, Betty	\$1,582.00
Fashion Farms LLC.	\$1,569.00
Mc Tygue, Thomas	\$1,550.00
GBW Breeding Farms Inc.	\$1,524.00
Delaware Equine Supplies	\$1,521.0
Mullinax, C. Ed	\$1,512.0
Brown, Paul M	\$1,497.5
Blue Chip Farms LLC.	\$1,423.0
Reid, Carolyn	\$1,396.0
Stull, Alan	\$1,387.5
Coogan, Joan	\$1,375.5
rancis, Terry	\$1,250.0
Rappoport, Octavia	\$1,146.00
Morcom, Clifford	\$1,110.0
Shambo, Christopher	\$1,093.0
Morreale, Salvatore	\$1,072.0
Dak Knoll Stables	\$1,064.0
Brooks, Jeffrey R.	\$1,060.0
Perry Farm (Racing Stable)	\$1,056.0
Ninwintrotting AB	\$1,024.0
Adams, Schare	\$1,016.0
McNerney, Robert	\$1,016.0
Mehrbach, Stephen	\$1,016.0
Perry Racing Stable LLC.	\$1,016.0
V D Lapage Stable	\$976.5
Frombley, Samuel	\$872.5
Kirschenbaum, Alan	\$866.0
Geeter, Edwin	\$827.0
Oglesby, L. Michelle	\$816.0
Hall, Richard	\$810.0
Reynolds, James	\$804.00
Beaman, Earl	\$792.00

Breeder of Record	2014 Page Formings
2.22.00	2014 Race Earnings
Haas, Gary	\$780.00
New York Standardbreds Ltd. NY	\$717.50
Libfeld, Al	\$660.00
Rice Racing Stable LLC.	\$635.00
Perfect World Enterprises	\$627.50
Kolnick, Linda A.	\$609.50
Allen, Heath	\$552.00
Washington, John	\$493.50
Stieglitz, Richard V.	\$487.50
Maple Hill Stdbrd Farm	\$381.50
Rose, Jeffrey	\$354.00
Miller, George K.	\$335.00
William F Ballard Estate	\$335.00
Behar, lan	\$330.00
Williams Jr., William	\$330.00
Northstar Standardbreds LLC.	\$325.00
Lapage, Todd	\$292.50
Carmel, Patricia	\$185.00
Yurenka, Ann	\$156.00
Versaci, Benedict	\$97.50
Grand Total	\$15,349,793.15



2014 NYSS Breeders Awards and Earnings

Breeder of Record	Race Earnings	Performance Awards	Residency Awards	Total Breeders Awards
3 Brothers Stables	\$65,254.50	\$1,487.91	\$3,740.13	\$5,228.03
4 Rose Stable	\$123,545.00	\$2,817.02	\$8,342.87	\$11,159.89
AC Crawford Futures Ltd.	\$58,718.00	\$1,338.86	\$3,965.17	\$5,304.03
Ackley, Douglas	\$6,802.50	\$155.11	\$459.37	\$614.47
ACL Stuteri AB	\$55,003.35	\$1,254.16	\$308.10	\$1,562.27
Adam Victor & Son Stble LLC.	\$56,557.00	\$1,289.59		\$1,289.59
Adams, Schare	\$1,016.00	\$23.17		\$23.17
Allen, Heath	\$552.00	\$12.59	\$37.28	\$49.86
Allister Stables LLC.	\$26,813.75	\$611.40		\$611.40
Anatolia Racing Stb Inc.	\$10,053.00	\$229.22	\$428.81	\$658.03
Andrew, Michael	\$9,030.00	\$205.90		\$205.90
Arden Homestead Stable	\$13,111.00	\$298.95	\$147.62	\$446.57
Arrigo, Libertine	\$10,135.00	\$231.09		\$231.09
Auerbach, Larry	\$1,816.00	\$41.41		\$41.41
AV & Son Bloodstock LLC.	\$66,873.05	\$1,524.81	\$4,515.87	\$6,040.68
Avritt Sr., James L.	\$78,561.36	\$1,791.33		\$1,791.33
Beaman, Earl	\$792.00	\$18.06		\$18.06
Bechtel, Garth	\$19,500.00	\$444.63	\$1,316.81	\$1,761.45
Beechwood Acres	\$15,026.00	\$342.62		\$342.62
Behar, lan	\$330.00	\$7.52	\$22.28	\$29.81
Benvenuto, Emil	\$3,997.50	\$91.15	\$269.95	\$361.10
Berger, John	\$2,243.00	\$51.14		\$51.14
Berry Stables	\$18,388.00	\$419.28	\$1,241.72	\$1,661.00
Big Als Stables Inc.	\$110,851.80	\$2,527.60	\$5,238.56	\$7,766.16
Birnam Wood Farms	\$3,200.00	\$72.97		\$72.97
Bloodstock Farm & Stables	\$229,891.75	\$5,241.90		\$5,241.90
Blue Chip Bloodstock Inc.	\$671,903.92	\$15,320.49	\$45,372.98	\$60,693.47
Blue Chip Farms LLC.	\$1,423.00	\$32.45	\$96.09	\$128.54
Bluestone Farms LLC.	\$3,630.00	\$82.77		\$82.77
Bokman, Henry	\$72,610.00	\$1,655.62	\$4,903.28	\$6,558.90
Bonafield, Ross	\$43,160.92	\$984.14	\$2,914.61	\$3,898.75
Brady, Robert	\$35,431.50	\$807.90		\$807.90
Brittany Farms	\$466,163.35	\$10,629.27		\$10,629.27
Brooks, Jeffrey R.	\$1,060.00	\$24.17		\$24.17
Brooks, Robert A.	\$16,808.00	\$383.25	\$1,135.03	\$1,518.28
Brown, Paul M	\$1,497.50	\$34.15	\$101.12	\$135.27
Buckner, Leonard	\$33,702.79	\$768.48		\$768.48
Bulletproof Enterprises	\$146,581.92	\$3,342.30		\$3,342.30
Bullukian, George	\$30,389.16	\$692.92		\$692.92
Caldwell, Fredericka	\$7,063.00	\$161.05		\$161.05
Camara, Louie	\$62,656.75	\$1,428.67		\$1,428.67
Campbell Jr., Raymond W.J.	\$154,377.72	\$3,520.06		\$3,520.06
Carmel, Patricia	\$185.00	\$4.22	\$12.49	\$16.71

Breeder of Record	Race Earnings	Performance Awards	Residency Awards	Total Breeders Awards
Cervantez, Fidencio	\$4,117.00	\$93.87		\$93.87
Cherry Hill Farm	\$25,699.50	\$585.99	\$1,735.46	\$2,321.45
Classic Equine OY	\$52,586.00	\$1,199.05		\$1,199.05
Colosi, Joseph J.	\$3,982.00	\$90.80		\$90.80
Concord Stud Farm LLC.	\$47,834.50	\$1,090.70		\$1,090.70
Cone, Claudean	\$150,273.25	\$3,426.47		\$3,426.47
Congilose Racing Stb LLC.	\$4,561.00	\$104.00	\$176.99	\$280.99
Connor, Janice	\$19,493.00	\$444.47	\$1,316.34	\$1,760.81
Connor, Jennifer	\$19,702.08	\$449.24		\$449.24
Coogan, Joan	\$1,375.50	\$31.36	\$92.89	\$124.25
Corbeil, Blair	\$3,650.50	\$83.24	\$246.51	\$329.75
Crawford Farms LLC.	\$1,771.25	\$40.39	\$119.61	\$160.00
Crawford, Albert	\$188,823.30	\$4,305.48	\$12,751.04	\$17,056.52
Crawford, Patricia	\$11,342.00	\$258.62	\$765.91	\$1,024.53
Creative Racing Stb Co.	\$30,902.65	\$704.63	\$2,086.82	\$2,791.45
Crevani Farms	\$23,970.28	\$546.56	\$29.38	\$575.94
Crevani, Carole	\$3,489.00	\$79.55	\$235.61	\$315.16
Crevani, Stephen	\$11,562.00	\$263.63	\$154.71	\$418.34
Cupp, Ted	\$2,494.50	\$56.88	\$168.45	\$225.33
Dahlquist, Gosta	\$8,039.00	\$183.30		\$183.30
Daley, Ann-Mari	\$99,294.00	\$2,264.06	\$5,743.91	\$8,007.98
Danbry Racing Inc.	\$6,164.00	\$140.55	\$416.25	\$556.80
Davino, Joseph	\$23,645.00	\$539.14		\$539.14
Davis, Fletcher A.	\$14,906.28	\$339.89		\$339.89
De Ca Sa Stables	\$6,180.00	\$140.91	\$417.33	\$558.24
Deak, Wanda	\$12,116.00	\$276.26		\$276.26
Delarm, William	\$8,605.00	\$196.21		\$196.21
Delaware Equine Supplies	\$1,521.00	\$34.68		\$34.68
D'Elegance Stable IX	\$26,157.94	\$596.44		\$596.44
Denim Stable	\$9,057.50	\$206.53		\$206.53
Deo Volente Farms LLC.	\$10,974.00	\$250.22		\$250.22
DeVan, Lawrence	\$5,611.00	\$127.94	\$378.91	\$506.84
Dey III, Stephen P.	\$23,220.04	\$529.45		\$529.45
Dey, Stephen Perrine	\$2,372.00	\$54.09		\$54.09
Diamond Creek Farm LLC.	\$78,808.92	\$1,796.97	\$2,341.22	\$4,138.19
Dillion, Thomas	\$19,505.36	\$444.75		\$444.75
DiNova, Carla Marie	\$13,525.00	\$308.39		\$308.39
Dobbins, Roy D.	\$37,012.55	\$843.95		\$843.95
Donovan, W. J.	\$53,770.75	\$1,226.06	\$3,631.08	\$4,857.14
Doug Ackerman Stables Inc.	\$20,072.50	\$457.69	\$1,355.48	\$1,813.16
Dragon Tales Farm Inc.	\$19,263.50	\$439.24		\$439.24
Dumain, Deanna	\$2,541.00	\$57.94		\$57.94
Dumain, Larry	\$14,553.00	\$331.83		\$331.83
Dunn, Myra E.	\$4,938.00	\$112.59		\$112.59
Dunroven Stud LLC.	\$33,834.00	\$771.47		\$771.47
Durkin, Tom J.	\$3,728.00	\$85.00	\$157.21	\$242.21

Breeder of Record	Race Earnings	Performance Awards	Residency Awards	Total Breeders Awards
East Creek Stable	\$9,102.00	\$207.54	\$614.65	\$822.19
Eckburg, Jeffrey	\$9,187.92	\$209.50		\$209.50
Estate of George F. Hempt Trust	\$131,519.92	\$2,998.87		\$2,998.87
Fabian, Andrew	\$11,062.00	\$252.23		\$252.23
Fair Winds Farm Inc.	\$278,620.50	\$6,353.00		\$6,353.00
Fam Alber Horse Racing LLC.	\$65,274.25	\$1,488.36		\$1,488.36
Fashion Farms LLC.	\$1,569.00	\$35.78		\$35.78
Feely, Francis	\$11,214.00	\$255.70		\$255.70
Fiddler's Creek Stables LLC.	\$9,316.50	\$212.43	\$629.13	\$841.56
Firmstone, David	\$230,895.61	\$5,264.79	\$15,592.14	\$20,856.94
Flintlock Farm Inc.	\$66,785.96	\$1,522.83		\$1,522.83
Flynn, Joseph	\$35,990.00	\$820.63	\$2,430.37	\$3,251.00
Fontaine, Paul A.	\$24,216.00	\$552.16	\$1,489.01	\$2,041.18
Francis, Terry	\$1,250.00	\$28.50		\$28.50
Frediani, Hilda	\$2,872.50	\$65.50		\$65.50
Fuchs, Melvin	\$2,568.00	\$58.55	\$173.41	\$231.97
Gartland, Matthew	\$9,229.55	\$210.45		\$210.45
GBW Breeding Farms Inc.	\$1,524.00	\$34.75		\$34.75
Gestion Mario Audet Inc	\$6,925.00	\$157.90		\$157.90
Goldfinger Enterprises	\$35,750.75	\$815.17		\$815.17
Greenfield, R. Kevin	\$20,259.00	\$461.94		\$461.94
Grow, H. James	\$3,783.00	\$86.26		\$86.26
Haas, Gary	\$780.00	\$17.79		\$17.79
Hale, Philip K.	\$5,605.00	\$127.80	\$378.50	\$506.30
Hall, Richard	\$810.00	\$18.47		\$18.47
Hamather, Robert	\$34,338.84	\$782.98	\$2,318.87	\$3,101.85
Hammond, Guy R.	\$18,814.00	\$428.99	\$1,234.36	\$1,663.35
Hanover Shoe Farms Inc.	\$1,450,918.89	\$33,083.29		\$33,083.29
Hanson, David C.	\$5,684.00	\$129.60	\$383.83	\$513.44
Hart, Kevin	\$41,876.00	\$954.84		\$954.84
Hertrich III, Fredrick	\$369,854.42	\$8,433.28		\$8,433.28
Higgins, Linwood	\$33,554.00	\$765.09	\$2,265.87	\$3,030.95
Hochstetler, Connie	\$1,646.00	\$37.53	\$111.15	\$148.68
Hogan, Patricia	\$6,263.00	\$142.81		\$142.81
Holt, Betty	\$5,495.50	\$125.31	\$371.11	\$496.41
Hopper, Everett	\$3,753.00	\$85.57		\$85.57
Horowitz, Robert	\$17,905.00	\$408.26	\$1,209.11	\$1,617.37
Houghtaling, Ronald	\$11,360.00	\$259.03	\$767.13	\$1,026.16
Houle, Jean-Pierre	\$46,432.11	\$1,058.73	\$3,135.51	\$4,194.24
Howard Stables	\$24,645.75	\$561.96	\$1,664.30	\$2,226.26
lafelice, Anthony	\$2,664.00	\$60.74	, ,	\$60.74
Jacobs, Kenneth E.	\$31,710.00	\$723.04	\$846.21	\$1,569.24
Jesmeral Stable	\$70,802.68	\$1,614.42	\$4,781.23	\$6,395.65
Jetset Stable	\$9,629.50	\$219.57	+ .,. = 1.25	\$219.57
John Grasso Stable Inc	\$109,916.36	\$2,506.27	\$5,830.05	\$8,336.32
, o	4.05/510.50	42,300.21	45,050.05	40,550.52

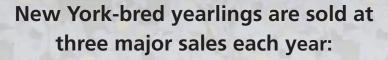
Breeder of Record	Race Earnings	Performance Awards	Residency Awards	Total Breeders Awards
Jones, Steve	\$255,804.67	\$5,832.76	\$17,274.23	\$23,106.99
Katz, Mary	\$21,125.00	\$481.68	\$1,426.55	\$1,908.23
Keller III, Charles	\$7,314.50	\$166.78		\$166.78
Kentuckiana Farms Gen Par	\$307,521.98	\$7,012.00		\$7,012.00
Key, Robert	\$19,036.00	\$434.05		\$434.05
Kindergarten Stud Inc.	\$52,147.00	\$1,189.04	\$3,521.43	\$4,710.47
Kirschenbaum, Alan	\$866.00	\$19.75	\$58.48	\$78.23
Klemencic, Stan	\$5,289.00	\$120.60		\$120.60
Kman, Stephen J.	\$1,844.00	\$42.05		\$42.05
Knox Services Inc.	\$22,100.00	\$503.92		\$503.92
Kolnick, Linda A.	\$609.50	\$13.90		\$13.90
KR Breeding LLC.	\$79,231.93	\$1,806.62		\$1,806.62
Krivelin, Robert	\$3,117.50	\$71.08	\$210.52	\$281.61
Kruszelnicki, Fred	\$27,914.00	\$636.48		\$636.48
Kurzrok, Eugene	\$27,766.64	\$633.12	\$1,875.05	\$2,508.18
LaPage, Donald	\$14,437.00	\$329.19	\$974.92	\$1,304.10
Lapage, Todd	\$292.50	\$6.67		\$6.67
Lawton, Dale	\$13,083.00	\$298.31		\$298.31
Let It Ride Stable	\$43,070.14	\$982.07		\$982.07
Libfeld, Al	\$660.00	\$15.05		\$15.05
Liebowitz, Kalman Saul	\$12,326.00	\$281.05		\$281.05
Lindy Farms of Connecticut	\$3,981.00	\$90.77		\$90.77
Lindy Racing Stable	\$123,453.25	\$2,814.93		\$2,814.93
Little E LLC.	\$273,605.50	\$6,238.65	\$18,223.23	\$24,461.88
LMN Bred Stables Inc	\$9,807.00	\$223.62		\$223.62
Loconte, Angela	\$2,930.00	\$66.81		\$66.81
Lohmeyer, Edward	\$35,367.19	\$806.43		\$806.43
Long, Charlene	\$46,485.00	\$1,059.93	\$3,139.08	\$4,199.02
LST Stables	\$44,999.00	\$1,026.05	\$3,038.74	\$4,064.79
M. Biasuzzi Stable Inc	\$16,803.00	\$383.14		\$383.14
MacDonald, Michael	\$1,679.25	\$38.29	\$113.40	\$151.69
Magie, Judy	\$6,350.00	\$144.79		\$144.79
Maple Hill Stdbrd Farm	\$381.50	\$8.70		\$8.70
Marsh, Carol S.	\$5,863.00	\$133.69	\$395.92	\$529.61
Martinelli Sr., Joseph	\$20,758.96	\$473.34	\$1,401.83	\$1,875.17
Martinez II, Ernest	\$152,339.53	\$3,473.59		\$3,473.59
Mc Duffee, David	\$4,093.00	\$93.33	\$276.40	\$369.72
Mc Tygue, Thomas	\$1,550.00	\$35.34		\$35.34
McEneny, Michelle	\$2,400.00	\$54.72		\$54.72
McNerney, Robert	\$1,016.00	\$23.17	\$68.61	\$91.78
Mehrbach, Stephen	\$1,016.00	\$23.17		\$23.17
Meinwald, Carolyn	\$8,527.00	\$194.43		\$194.43
Meinzinger, Mathias	\$57,209.00	\$1,304.46	\$3,863.27	\$5,167.72
Mersky, Ronald	\$3,849.50	\$87.77		\$87.77
Millar Farms	\$6,592.00	\$150.31		\$150.31
Miller, Daniel	\$11,900.27	\$271.35	\$803.61	\$1,074.96

Breeder of Record	Race Earnings	Performance Awards	Residency Awards	Total Breeders Awards
Miller, George K.	\$335.00	\$7.64	\$22.62	\$30.26
Miller, Ronald	\$4,852.00	\$110.63		\$110.63
Millstream Inc.	\$3,400.50	\$77.54		\$77.54
Mindee B LLC.	\$10,937.00	\$249.38	\$738.56	\$987.95
Misshula, Elliot	\$26,646.00	\$607.57	\$1,799.38	\$2,406.95
Moni Market Breeders	\$54,976.00	\$1,253.54		\$1,253.54
Morcom, Clifford	\$1,110.00	\$25.31		\$25.31
Morreale, Salvatore	\$1,072.00	\$24.44		\$24.44
Morrison, Joanne	\$10,379.00	\$236.66		\$236.66
Morrisville Col Fdn Inc.	\$301,120.11	\$6,866.02	\$20,334.33	\$27,200.36
Morse, Francis F.E.	\$24,640.00	\$561.83		\$561.83
Mulligan, William	\$21,967.92	\$500.90	\$1,483.47	\$1,984.38
Mullinax, C. Ed	\$1,512.00	\$34.48	\$102.10	\$136.58
New York Standardbreds Ltd. NY	\$717.50	\$16.36		\$16.36
Newman Racing Stable	\$30,445.50	\$694.21	\$2,055.95	\$2,750.16
Newman, Robert	\$214,925.78	\$4,900.65		\$4,900.65
Nichol, Mac T.	\$65,971.92	\$1,504.27		\$1,504.27
Nordic Lindy Stable Inc	\$2,180.00	\$49.71		\$49.71
Northstar Standardbreds LLC.	\$325.00	\$7.41		\$7.41
Oak Knoll Stables	\$1,064.00	\$24.26		\$24.26
Odds on Nourrir	\$12,813.00	\$292.16		\$292.16
Oglesby, L. Michelle	\$816.00	\$18.61	\$55.10	\$73.71
Okusko, Shari	\$1,900.00	\$43.32		\$43.32
Order By Stable	\$16,090.00	\$366.88		\$366.88
Organ, Steve	\$2,104.00	\$47.97		\$47.97
P&J Stables	\$6,117.00	\$139.48		\$139.48
Paquet, Jamie	\$53,337.15	\$1,216.17		\$1,216.17
Paradise Farm Of New York	\$23,422.50	\$534.07	\$1,581.70	\$2,115.77
Parisi, Michael A.	\$37,264.00	\$849.68		\$849.68
Parsimonious Racing Stb	\$3,728.00	\$85.00	\$251.75	\$336.75
Perfect World Enterprises	\$627.50	\$14.31		\$14.31
Perretti Farms	\$174,070.50	\$3,969.09		\$3,969.09
Perretti Racing Stable LLC.	\$25,320.25	\$577.34		\$577.34
Perry Farm (Racing Stable)	\$1,056.00	\$24.08		\$24.08
Perry Racing Stable LLC.	\$1,016.00	\$23.17	\$68.61	\$91.78
Perry, Joann	\$17,891.00	\$407.94	\$1,208.16	\$1,616.10
Peter Pan Stables Inc.	\$173,756.00	\$3,961.92		\$3,961.92
Pirinea, Joseph	\$8,598.00	\$196.05	\$580.61	\$776.66
Polansky, Michael	\$38,169.00	\$870.31		\$870.31
Pratt Jr., Norval	\$39,285.50	\$895.77	\$2,652.91	\$3,548.68
Pratt, Kathleen	\$259,446.50	\$5,915.80	\$17,520.16	\$23,435.95
Prescott, John E.	\$4,017.50	\$91.61		\$91.61
Preston, Margaret M.	\$6,102.50	\$139.15		\$139.15
Prince, Adele	\$3,682.50	\$83.97	\$248.68	\$332.64
Purple Haze Stables LLC.	\$10,746.00	\$245.03	\$725.67	\$970.69
Quantum Farms Corp	\$10,092.00	\$230.11		\$230.11

Breeder of Record	Race Earnings	Performance Awards	Residency Awards	Total Breeders Awards
Ramsey, Lori Ann	\$12,129.00	\$276.56	\$819.06	\$1,095.62
Rappoport, Octavia	\$1,146.00	\$26.13		\$26.13
Redmak Enterprises LLC.	\$18,007.00	\$410.59	\$1,215.99	\$1,626.58
Reid, Carolyn	\$1,396.00	\$31.83	\$94.27	\$126.10
Reisenweaver, Steven	\$3,875.00	\$88.36		\$88.36
Reynolds, James	\$804.00	\$18.33		\$18.33
Rice Racing Stable LLC.	\$635.00	\$14.48		\$14.48
Rice, Timothy	\$1,683.00	\$38.38		\$38.38
Riverview Farms	\$201,325.28	\$4,590.54		\$4,590.54
Robert Mcintosh Stables Inc.	\$9,608.00	\$219.08		\$219.08
Robert Rosenheim Stbs Ltd.	\$25,267.00	\$576.13	\$1,706.25	\$2,282.38
Rock N Roll Stable	\$75,472.78	\$1,720.90	\$5,096.60	\$6,817.50
Roemer, Guy	\$7,087.00	\$161.60	\$478.58	\$640.17
Roll The Dice Stable	\$11,433.50	\$260.70		\$260.70
Rooney, Timothy	\$7,787.50	\$177.57		\$177.57
Rose, Jeffrey	\$354.00	\$8.07		\$8.07
Ross, Alfred	\$17,543.00	\$400.01		\$400.01
Salt Hill Farm Ltd.	\$31,217.30	\$711.80	\$2,108.07	\$2,819.88
Sarama-Luce, Maryann	\$2,590.00	\$59.06	\$174.90	\$233.96
Sauve, Earl	\$7,286.00	\$166.13	\$492.02	\$658.15
Sauve, Laurier	\$2,214.00	\$50.48	4 132102	\$50.48
Scharf, David	\$4,068.00	\$92.76	\$274.71	\$367.46
Schneider, Robert	\$2,039.50	\$46.50	Ψ2/4./1	\$46.50
Schnittker, Ray	\$108,035.90	\$2,463.39	\$7,295.55	\$9,758.95
Sears, Jay	\$72,822.17	\$1,660.46	\$4,917.61	\$6,578.07
Semalu Inc.	\$2,972.00	\$67.77	ψ-,517.01	\$67.77
Shambo, Christopher	\$1,093.00	\$24.92	\$73.81	\$98.73
Shantal, Erin Marie	\$12,574.00	\$286.71	\$849.11	\$1,135.82
Silver Linden Farms	\$45,978.79	\$1,048.39	\$043.11	\$1,048.39
Sixt, John O.	\$7,132.50	\$1,040.53	\$481.65	\$644.28
Slowey, Robert	\$8,555.00	\$195.07	\$577.71	\$772.78
Smith, Lawrence S.	\$170,627.00	\$3,890.57	\$377.71	\$3,890.57
Sophia Stable	\$9,278.50	\$211.56	\$626.57	\$838.13
Southwind Farm	\$178,384.50	\$4,067.45	\$1,060.07	\$5,127.52
Spring Haven Farm	\$6,005.00	\$136.92	\$1,000.07	\$3,127.32 \$136.92
Stalbaum, Larry	\$7,286.00	\$166.13		\$150.92 \$166.13
Stall Trot Inc.			¢2 0E1 02	
	\$30,384.50	\$692.82 \$315.00	\$2,051.83	\$2,744.65
Standardbred Equities LLC.	\$9,468.65	\$215.90	¢4 E0E 02	\$215.90
Stein Racing Stable Inc.	\$68,056.97	\$1,551.81	\$4,595.82	\$6,147.63
Steiner Stock Farm	\$21,723.50	\$495.33	¢500.00	\$495.33
Sternberg, Martin	\$8,836.00	\$201.48	\$596.69	\$798.16
Steuben Farms	\$27,336.50	\$623.32	\$1,846.01	\$2,469.32
Stewart, Steve	\$402,621.38	\$9,180.42	£22.02	\$9,180.42
Stieglitz, Richard V.	\$487.50	\$11.12	\$32.92	\$44.04
Stirling Brook Farms Inc.	\$188,111.00	\$4,289.23	\$12,702.94	\$16,992.18
Stoddard, Sandra L.	\$4,796.50	\$109.37	\$323.90	\$433.27

Breeder of Record	Race Earnings	Performance Awards	Residency Awards	Total Breeders Awards
Stoltzfus, Samuel	\$59,973.00	\$1,367.48		\$1,367.48
Stonegate Standardbreds Farms In	c. \$109,401.25	\$2,494.52		\$2,494.52
Stull, Alan	\$1,387.55	\$31.64	\$93.70	\$125.34
Takter, Christina	\$15,274.50	\$348.28		\$348.28
Tanah Merah Farms LLC.	\$161,902.00	\$3,691.63	\$10,933.08	\$14,624.70
Tauber, Betty	\$1,582.00	\$36.07	\$106.83	\$142.90
Teeter, Edwin	\$827.00	\$18.86	\$18.77	\$37.63
Towle, Dale	\$2,498.30	\$56.97	\$168.71	\$225.67
Trombley, Samuel	\$872.50	\$19.89	\$58.92	\$78.81
Tucker, Robert A.	\$226,116.55	\$5,155.82		\$5,155.82
Turner, Judy	\$20,660.00	\$471.08		\$471.08
Turner, R.L.	\$13,091.58	\$298.51	\$488.50	\$787.01
Twinbrook Limited	\$167,227.50	\$3,813.06		\$3,813.06
Two Peas In A Pod Stable	\$8,435.75	\$192.35	\$569.66	\$762.01
Ubaudi-gendreau Stables	\$2,149.00	\$49.00	\$145.12	\$194.12
VAE LLC.	\$6,500.00	\$148.21		\$148.21
Valley High Stable	\$121,738.34	\$2,775.83		\$2,775.83
Van Alstyne, Todd M.	\$10,553.00	\$240.63	\$712.63	\$953.26
Versaci, Benedict	\$97.50	\$2.22	\$6.58	\$8.81
Viola, Ronald	\$2,646.00	\$60.33	\$178.68	\$239.01
W D Lapage Stable	\$976.50	\$22.27	\$65.94	\$88.21
W Springtime Racing Stable	\$7,831.00	\$178.56	\$528.82	\$707.38
Walnut Hall Stock Farm	\$44,820.00	\$1,021.97		\$1,021.97
Ward, McLain	\$27,022.05	\$616.15	\$1,824.77	\$2,440.92
Washington, John	\$493.50	\$11.25		\$11.25
Weed, Millard Kenneth	\$15,128.50	\$344.95		\$344.95
Whitaker, Lewis	\$13,959.00	\$318.29		\$318.29
White Birch Farm	\$274,621.80	\$6,261.82		\$6,261.82
White, Barry	\$1,621.00	\$36.96		\$36.96
White, Bernard	\$10,780.00	\$245.80	\$299.15	\$544.95
William F Ballard Estate	\$335.00	\$7.64	\$22.62	\$30.26
Williams Jr., William	\$330.00	\$7.52	•	\$7.52
Williams, Krista	\$10,689.50	\$243.74	\$721.85	\$965.59
Williams, Russell	\$12,422.50	\$283.25	,	\$283.25
Wilt, Michael	\$38,489.86	\$877.63	\$2,599.18	\$3,476.81
Winbak Farm	\$1,031,787.04	\$23,526.41	\$8,378.08	\$31,904.49
Windsong Stable	\$5,065.00	\$115.49	, .,.	\$115.49
Winwintrotting AB	\$1,024.00	\$23.35		\$23.35
Woodward, Michael	\$13,058.00	\$297.74	\$881.79	\$1,179.54
Woogen, Scott D.	\$7,503.92	\$171.10	4-55	\$171.10
Wyatt, Jason Alan	\$33,525.00	\$764.42		\$764.42
Yurenka, Ann	\$156.00	\$3.56	\$10.53	\$14.09
Z Tam Stables LLC.	\$7,343.75	\$1.50 \$167.45	\$495.92	\$663.37
Zabielski, Kimberley	\$185,292.00	\$4,224.96	\$12,512.58	\$16,737.53
Grand Total	\$15,349,793.15	\$350,000.00	\$365,527.31	\$715,527.31





- The Harrisburg Standardbred Sale in Harrisburg, PA.
- The Lexington Selected Yearling Sale in Lexington, KY.
- The Morrisville College Standardbred Sale in Morrisville, NY.

The accompanying chart provides a comparison of purchase prices for New York-bred yearlings to the purchase prices of yearlings sold from all states from 2011 through 2014.

Following this information are sales reports on the three premier yearling sales in the United States:

NY-Breds in the Sales Ring

NY Bred Yearlings	2011	2012	2013	2014
Average Sale Price – all three sales	\$24,175	\$25,160	\$33,004	\$31,238
Average Sale Price Harrisburg	\$26,538	\$30,504	\$39,664	\$35,591
Average Sale Price Lexington	\$33,690	\$33,709	\$48,737	\$47,407
Average Sale Price Morrisville	\$9,630	\$8,879	\$10,610	\$10,715
Total Number of NY-Bred Sold – all sales	631	496	583	468
Harrisburg	292	229	274	215
Lexington	166	127	194	140
Morrisville	173	141	115	113

All Yearlings	2011	2012	2013	2014
Average Sale Price – all three sales	\$30,114	\$24,372	\$28,612	\$29,282
Average Sale Price - Harrisburg	\$31,174	\$28,889	\$34,345	\$32,982
Average Sale Price – Lexington	\$33,706	\$35,415	\$41,245	\$44,080
Average Sale Price Morrisville	\$49,456	\$8,813	\$10,246	\$10,784
Total Number of Yearlings Sold – all sales	2,043	1,998	1,859	1,866
Harrisburg	1,095	1162	1047	1,089
Lexington	761	684	687	647
Morrisville	187	152	125	130

Harrisburg Yearling Sale

Monday, Nov. 3–Thursday, Nov. 6, 2014 Pennsylvania State Farm Show Complex in Harrisburg, PA

Sale Report by Harness Horse Breeders of New York State for Agriculture and New York State Horse Breeding Development Fund

OVERVIEW

Overall, the Harrisburg yearling sale average price was down 4 percent over last year, creating a slightly different atmosphere than the 6.9 percent increase experienced in Lexington. A total of 1,089 yearlings were sold over four days for a gross of \$35,917,000 and an average price of \$32,982 (25.2 percent below the Lexington average this year and a wider gap than the difference between the two sales last year).

The Harrisburg sale is the final sale of the season and catalogs the most horses. This has traditionally been the largest venue for top New York-bred yearlings, offering nearly 54 percent more New York-eligibles here as in Lexington. In Harrisburg, New York-breds made up almost 20 percent of the sale with 215 offered, down from 274 last year. They averaged \$35,591, 7.9 percent above the overall average.

Below is a more detailed analysis of the sale, beginning with day-by-day overviews. Traditionally, the most attractive yearlings, both in pedigree and conformation, are offered at the beginning of the sale. Following this information is more detailed comparative analysis of the sale results.

DAILY SUMMARIES

Day One			
	Number Sold	Average Price	Notes
All Yearlings	221	\$60,928	6.3% decrease from last year
NY Yearlings	35	\$58,229	4.4% below average
Day Two			
	Number Sold	Average Price	Notes
All Yearlings	314	\$36,768	7.4% decrease from last year
NY Yearlings	67	\$42,963	16.8% above average
Day Three			
	Number Sold	Average Price	Notes
All Yearlings	275	\$20,151	5.1% increase from last year
NY Yearlings	59	\$24,288	20.5% above average
Day Four			
	Number Sold	Average Price	Notes
All Yearlings	279	\$19,231	6% increase from last year
NY Yearlings	54	\$24,120	25.4% above average

Overall

	Number Sold	Average Price	Notes
All Yearlings	1,089	\$32,982	4% decrease from last year
NY Yearlings	215	\$35,591	7.9% above average

For the entire sale, New York-breds averaged 7.9 percent above the overall average, and were above the sale average on each day except the first (4.4% below average). The sale was more tempered than last year with only moderate increases or decreases in average each day. Despite a small drop in average on the first day, there was one more \$100,000 yearling than the previous year; of the 41 six-digit yearlings, five were by New York sires.

While this sale did not have the increases in average that Lexington had this year, it was able to hold prices relatively steady after a remarkable 19% overall increase last year. Admittedly, it would have been hard to repeat the type of growth that this sale experienced last year, but its small decline in average seemed to catch everyone off guard.

New York-bred yearlings made up 19.7 percent of the Harrisburg catalog and 21.3 percent (\$7,652,000) of the gross sales (\$35,917,000).

SEX AND GAIT COMPARATIVES

Overall

Group	Number Sold	Average Price	Top Price	\$100,000+
Pacing Colts	283	\$37,588	\$300,000	18
Pacing Fillies	307	\$25,542	\$200,000	8
Trotting Colts	270	\$38,281	\$390,000	20
Trotting Fillies	229	\$31,013	\$190,000	13
Total	1,089	\$32,982	\$390,000	59

NY Sired

Group	Number Sold	Average Price	Top Price	\$100,000+
Pacing Colts	53	\$43,000	\$155,000	6
Pacing Fillies	71	\$24,331	\$160,000	1
Trotting Colts	47	\$41,128	\$225,000	3
Trotting Fillies	44	\$38,920	\$190,000	2
Total	215	\$35,591	\$225,000	12

New York-breds significantly outpaced the sale average in all but one category. Trotting colts were the strongest sector of the sale overall, which is a little unusual as the pacing colts usually outshine all divisions, but this result was consistent with the Lexington sale. Pacing colts were the next most desired division, out-paced the sale average for their group by more than \$5,000, or 14.4 percent. These were followed in popularity by trotting fillies and pacing fillies, which was as expected.

Among New York-breds, however, pacing colts were the most desirable, followed by trotting colts and very closely by trotting fillies. Pacing fillies were the only division that lagged behind the average, but it was by just a small margin.

New York's trotting fillies actually surpassed the overall average for the division by nearly \$8,000 per horse—25.5 percent above the average—a remarkable number for New York breeders to take home. The top-priced trotting filly in the sale was by New York sire Credit Winner and brought \$190,000.

TOP 10 YEARLINGS BY SALE PRICE

Overall

Yearling	Amount	Sex	Gait	State	Sire	Dam
Brooklyn Hill	\$390,000	C	T	NJ	Muscle Hill	Brooklyn
Stepenwolf Hanover	\$300,000	C	Р	PA	Somebeachsomewhere	So Perfect
Twice On The Pipes	\$240,000	C	Р	PA	Somebeachsomewhere	Knock Three Times
Gotalottacredit	\$225,000	C	T	NY	Credit Winner	Valotta
High Fashion Model	\$200,000	F	Р	PA	Western Terror	Makes You Wonder
D Man Hanover	\$200,000	C	T	PA	Andover Hall	D Train
Mr Montgomery	\$200,000	C	T	PA	Donato Hanover	Munis Blue Chip
Revenger	\$190,000	C	Τ	NJ	Muscle Hill	Cocktail Hour
Open Access	\$190,000	F	T	NY	Credit Winner	Armbro Deja Vu
Selfie Hanover	\$180,000	F	T	ON	Kadabra	Star Hanover

NY Sired

Yearling	Amount	Sex	Gait	State	Sire	Dam
Gotalottacredit	\$225,000	C	T	NY	Credit Winner	Valotta
Open Access	\$190,000	F	T	NY	Credit Winner	Armbro Deja Vu
Nachomama Bluechip	\$160,000	F	Р	NY	Rock N Roll Heaven	Shot Togo Bluechip
Must Be Heaven	\$155,000	C	Р	NY	Rock N Roll Heaven	Must See
Roll With Fred	\$135,000	C	Р	NY	Roll With Joe	Two Steppin' Sally
Autotune Hanover	\$120,000	C	Р	NY	Art Major	Anderosa Hanover
Twin B George	\$110,000	C	Р	NY	Roll With Joe	Chatelaine
Stolen Glimpse	\$100,000	C	Р	NY	Art Major	Jated Love
Newsmaker Bluechip	\$100,000	C	Р	NY	American Ideal	Cantor's Daughter
Free Willy Hanover	\$100,000	C	T	NY	Credit Winner	Free Spirit

Half of the top 10 yearlings of the sale were from Pennsylvania, with two each from New York and New Jersey. The Garden State yearlings made a slight resurgence at this sale compared to last year, with the sale topper coming from New Jersey's Muscle Hill. The sales results also show that the usual bias for colts, with the boys filling most of the top spots.

Remarkably, in just two years, the top price-getters at this sale has transitioned from mostly pacers in 2012, to mostly trotters in 2014. However, interest in New York yearlings was weighted more heavily toward the pacers here, the opposite

of Lexington this year. Although only two fillies ranked in the top 10 list for New York, they were the second and third highest prices. While many sires represented on the New York list are proven stallions, second-crop sire Rock N Roll Heaven and first-crop sire and Meadowlands Pace champion Roll With Joe each had two yearlings make the list.

State Eligibility Compared

(with at least five yearlings in sale)

State	Yea	arlings Sold	Aver	age
NJ	47 30	Trotters Pacers 77 Total	\$53,436 \$28,467 \$43,708	Trotters Pacers Total
NY	91 124	Trotters Pacers 215 Total	\$40,060 \$32,310 \$35,591	Trotters Pacers Total
PA	236 283	Trotters Pacers 519 Total	\$33,466 \$32,857 \$33,134	Trotters Pacers Total
ON	120 149	Trotters Pacers 269 Total	\$27,008 \$28,235 \$27,688	Trotters Pacers Total
IN	4 1	Trotters Pacers 5 Total	\$26,750 \$11,000 \$23,600	Trotters Pacers Total

Due to the size of the sale, the averages in Harrisburg are typically more moderate than in Lexington. New York-eligible yearlings again had the second highest average following New Jersey, as they did in Lexington this year.

New York's average for trotters was behind New Jersey's exceptionally strong \$53,436, but the two states had nearly equal numbers of \$100,000 trotting yearlings with New Jersey at six and New York at five. However, New Jersey had a much smaller offering than New York represented by a very small number of highly regarded stallions, which helped contribute to boosting the state's numbers—along with a more stability in the racing industry there.

On the pacing side, New York's average was just \$500 behind Pennsylvania's leading average. New York, however, attained this average with just seven \$100,000 pacing yearlings compared to Pennsylvania's 16, pulling up that state's average.

Credit Winner dominated the \$100,000 New York yearlings with four, while RC Royalty produced one. A variety of pacing stallions contributed to New York's success, with perennial favorites American Ideal and Art Major, along with relative newcomers Rock N Roll Heaven and Roll With Joe, all posting \$100,000 yearlings. Desired stallions, along with a strong underlining Sire Stakes program, continue to drive the top yearling sale prices.

Sire Averages

Overall ((Top 20	with at	least 4	yearlings	in sale)
~	(,	,

Gt	St	No.	Average	Top Price—Yearling (Dam)	
T	NY	22	\$66,091	\$225,000—Gotalottacredit (Valotta)	
T	NJ	31	\$64,290	\$390,000—Brooklyn Hill (Brooklyn)	
Р	PA	54	\$61,963	\$300,000—Stepenwolf Hanover (So Perfect)	
T	NY	10	\$52,500	\$100,000—The Royal Harry (Wilsonator)	
T	PA	45	\$46,111	\$200,000—Mr Montgomery (Munis Blue Chip)	
T	ON	38	\$43,211	\$180,000—Selfie Hanover (Star Hanover)	
Р	ON	43	\$42,081	\$120,000—Continual Hanover (Current Hanover)	
T	PA	39	\$41,782	\$135,000—Cantabs Cash (Four Starz Dlh)	
T	PA	33	\$41,621	\$200,000—D Man Hanover (D Train)	
Р	NY	30	\$39,300	\$120,000—Autotune Hanover (Anderosa Hanover)	
Р	ON	13	\$37,038	\$110,000—Thisorthat Hanover (Transfer Hanover)	
Р	NY	23	\$36,804	\$160,000—Nachomama Bluechip (Shot Togo Bluechip)	
Р	PA	39	\$36,744	\$120,000—Lovin Life (Lisjune)	
T	NY	17	\$36,529	\$75,000—Chargin Cadet (Arabella Hall)	
				\$75,000—Alamos (Misty Ridge)	
				\$75,000—Time To Talk (Talktalktalk)	
Р	NY	34	\$33,706	\$135,000—Roll With Fred (Two Steppin' Sally)	
Р	PA	24	\$33,188	\$200,000—High Fashion Model (Makes You Wonder)	
Р	PA	51	\$32,431	\$130,000—Arvand Hanover (Armbro Cachet)	
T	NJ	16	\$32,406	\$112,000—I'm Looking At You (Caught My Eye)	
Р	ON	12	\$32,000	\$55,000—Justamachinthepark (Angel In Disguise)	
Р	ON	17	\$30,353	\$72,000—Notetoself Hanover (Northern Sky)	
	T T P T T T P T T P T T P P P P T T	T NY T NJ P PA T NY T PA T ON P ON T PA T PA P NY P ON P NY P PA T NY P PA T NY	T NY 22 T NJ 31 P PA 54 T NY 10 T PA 45 T ON 38 P ON 43 T PA 39 T PA 33 P NY 30 P ON 13 P NY 23 P NY 23 P PA 39 T NY 17 P NY 24 P PA 51 T NJ 16 P ON 12	T NY 22 \$66,091 T NJ 31 \$64,290 P PA 54 \$61,963 T NY 10 \$52,500 T PA 45 \$46,111 T ON 38 \$43,211 P ON 43 \$42,081 T PA 39 \$41,782 T PA 33 \$41,621 P NY 30 \$39,300 P ON 13 \$37,038 P NY 23 \$36,804 P PA 39 \$36,744 T NY 17 \$36,529 P NY 34 \$33,706 P PA 24 \$33,188 P PA 51 \$32,431 T NJ 16 \$32,406 P ON 12 \$32,000	

New York Sires (with at least 3 yearlings in sale)

Sire	Gt	No.	Average	Top Price—Yearling (Dam)		
Credit Winner	Т	22	\$66,091	\$225,000—Gotalottacredit (Valotta)		
RC Royalty	T	10	\$52,500	\$100,000—The Royal Harry (Wilsonator)		
Art Major	Р	30	\$39,300	\$120,000—Autotune Hanover (Anderosa Hanover)		
Rock N Roll Heaven	Р	23	\$36,804	\$160,000—Nachomama Bluechip (Shot Togo Bluechip)		
Conway Hall	T	17	\$36,529	\$75,000—Chargin Cadet (Arabella Hall)		
				\$75,000—Alamos (Misty Ridge)		
				\$75,000—Time To Talk (Talktalktalk)		
Roll With Joe	Р	34	\$33,706	\$135,000—Roll With Fred (Two Steppin' Sally)		
Lucky Chucky	T	16	\$28,250	\$75,000—Sharon's Luck (Southwind Flanders)		
Broad Bahn	T	8	\$24,625	\$48,000—Dame Edna (Cathywithac)		
American Ideal	Р	32	\$24,563	\$100,000—Newsmaker Bluechip (Cantor's Daughter)		
Crazed	T	18	\$22,028	\$65,000—Don Lindy (Lindy's Madonna)		

New York sires ranked as six of the top 20 sires by average and three of the top 10. New York's proven trotting sire Credit Winner was the leading sire overall with a \$66,091 average over 22 individuals. Veteran stallion Art Major and newcomer Rock N Roll Heaven were also tops, ranking third and fifth respectively, among pacing stallion averages.

The fact that three trotting sires and three pacing sires from New York were represented on the top 20 sires list of the sale is an outstanding showing and demonstrates that both gaits are well represented in New York's stallion barns.

CONCLUSION

Although the Harrisburg sale did not repeat the same kind of growth in averages as last year and didn't see the same modest increases as Lexington and other sales this year, it was a solid auction with numbers comparable to last year's strong showing. New York yearlings performed well, with 12 selling for \$100,000, and Credit Winner walked away as the leading sire by average. The sale demonstrated that New York yearlings remain a good investment for both breeders and buyers in this market, likely because the strong New York Sire Stakes program is both stable and dependable with top-dollar purses and exciting stallion offerings that attract top stables and owners.

New York yearlings performed well above the average on days two, three and four, garnering averages that ranged from 17 to 25 percent above the average. This kind of solid return above and beyond other horses provides a strong incentive for breeders to continue participating in New York.

Even more so than in Lexington, first-crop sire Roll With Joe and second-crop sire Rock N Roll Heaven helped create excitement for New York-bred yearlings and drew top prices. The offspring of these stallions garnered strong averages despite buyers of New York-breds remaining very committed to the state's historically well producing and proven stallions.

The Pennsylvania average was driven by the continued demand for Somebeachsomewhere offspring and that state's other proven stallions like Cantab Hall and Donato Hanover. New Jersey yearlings continue a multi-year rebound and were able to surpass New York's average this year with a much smaller offering of yearlings.

At both Harrisburg and Lexington, New York's success, was generated by proven sires who have stood in the state and produced results for a number of years, in addition to several exciting new additions. Their offspring are desired both as racing and breeding stock, so they have a strong upfront and residual value.

Lexington Selected Yearling Sale Tuesday, Sept. 30 - Saturday, Oct. 4, 2014 Fasig-Tipton Sales Pavilion in Lexington, KY

Sale Report by Harness Horse Breeders of New York State for Agriculture and New York State Horse Breeding Development Fund

OVERVIEW

Overall, the Lexington Selected Sale average sale price was up 6.9% over last year. The impressive numbers of the sale, especially the strong 21% increase on the opening night, marked the continuing recovery of the yearling market. A total of 647 yearlings were sold over five days for a gross of \$28,520,000 and an average price of \$44,080.

The Lexington Selected Yearling Sale is the first of the two preeminent national yearling sales in the U.S. and its results are significant for New York breeders. This sale contained a large number of New York-breds this year at 140, making up 21.6% of the sale. New York-sired yearlings averaged \$47,407, 7.5% above the overall average.

Below is a more detailed analysis of the sale, beginning with day-by-day overviews. Traditionally, the most attractive yearlings, both in pedigree and conformation, are offered at the beginning of the sale. Following this information is more detailed comparative analysis of the sale results.

DAILY SUMMARIES

Day One

	Number Sold	Average Price	Notes
All Yearlings	97	\$104,959	21.6% increase from last year
NY Yearlings	27	\$105,074	0.1% above average

Day Two

	Number Sold	Average Price	Notes
All Yearlings	157	\$56,261	6.7% increase from last year
NY Yearlings	30	\$54,333	3.4% below average

Day Three

	Numbe	r Sold Average Pri	ice Notes	
All Ye	arlings 165	\$33,061	2.9% decrease from last ye	ear
NY Ye	arlings 48	\$28,917	12.5% below average	

Day Four

_	Number Sold	Average Price	Notes
All Yearlings	134	\$20,463	4.5% decrease from last year
NY Yearlings	21	\$21,286	4.0% above average

Day Five

	Number Sold	Average Price	Notes
All Yearlings	94	\$13,926	19.1% increase from last year
NY Yearlings	14	\$23,929	72% above average

Overall

	Number Sold	Average Price	Notes
All Yearlings	647	\$44,080	6.9% increase from last year
NY Yearlings	140	\$47,407	7.5% above average

The sale experienced the strongest opening day in its 10-year history, topping the \$100,000 sales average for a session for the first time ever. New York-breds outpaced the overall average slightly, demonstrating their ability to stand out among the top yearlings in the sale. The first day of the sale offered 39 \$100,000 yearlings; 11 of those were eligible in New York. The state was proportionally represented with 28% of the first night catalog and 28% of the \$100,000 yearlings.

After improvements last year, the sale continued an overall increase in average price. It rose sharply on the first and final days, producing a nearly 7% increase over the five days. New York-breds were stronger than the overall sale on three of the five days. However, on the final day, New York-breds were actually 72% higher than the sale average, which itself experienced a nearly 20% increase. These results on the final day show that buyers are finding higher value in the yearlings traditionally considered on the lower price scale of this select auction. New York-bred yearlings made up 21.6% of the total sale and 23.3% of the total gross.

SEX AND GAIT COMPARATIVES

Overall

Group	Number Sold	Average Price	Top Price	\$100,000+
Pacing Colts	177	\$37,831	\$170,000	15
Pacing Fillies	147	\$45,762	\$325,000	18
Trotting Colts	173	\$48,884	\$400,000	18
Trotting Fillies	150	\$44,267	\$400,000	14
Total	647	\$44,080	\$400,000	65

NY Sires

Group	Number Sold	Average Price	Top Price	\$100,000+
Pacing Colts	39	\$42,795	\$130,000	4
Pacing Fillies	38	\$41,895	\$150,000	4
Trotting Colts	34	\$57,235	\$355,000	3
Trotting Fillies	29	\$49,310	\$260,000	4
Total	140	\$47,407	\$355,000	15

Trotting colts were the strongest sector of the sale overall. Pacing fillies made up the second strongest sector, followed by trotting fillies. The filly category of both gaits experienced significant increases over last year—the average for both increased by more than \$10,000—making for a very strong distaff segment.

This trend of increasing filly averages was also true among New York-breds, but was much more pronounced with trotters.

New York-eligible trotting fillies increased from \$31,182 last year to \$49,310 this year. This division also had the second highest sale price and boasted four \$100,000 yearlings — double last year's number. This increase in average was accompanied by a decrease in the number of trotting fillies offered from 44 to 29.

New York-bred yearlings delivered higher averages than the overall sale in three of the four divisions. New York trotting colts realized a 17% higher price than the division's average in the sale, amounting to about \$8,000 more per horse. New York pacing colts brought a 13% average higher than the overall sale and trotting fillies were 11.4% higher.

Last year, trotting fillies had the weakest average among New York-breds, but they rebounded this year to have the second highest division average. These strong prices continued to demonstrate how desirable New York trotters remain, regardless of their gender.

TOP 10 YEARLINGS BY SALE PRICE

Overall

Yearling	Amount	S/G	State	Sire	Dam
Bene Bene	\$400,000	FT	ON	Kadabra	Pizza Dolce
Prince De Vie	\$400,000	CT	PA	Cantab Hall	Dream Angel
Dante	\$355,000	CT	NY	Credit Winner	Michelle's Angel
Sonoma Valley	\$325,000	FP	NJ	Rocknroll Hanover	Art's Vintage
The Perfect Lindy	\$320,000	CT	NY	Credit Winner	Highscore Kemp
Earn Your Wings	\$260,000	FT	NY	Credit Winner	Southwind Serena
Winter Harbor	\$240,000	CT	NJ	Muscle Hill	Spectacular Bay
Pick Up The Tab	\$220,000	CT	PA	Cantab Hall	Victory Treasure
Some Fancy Filly	\$210,000	FP	PA	Somebeachsomewhere	Fancy Filly
No Miedo Blue Chip	\$200,000	CT	PA	Andover Hall	Hustle N Muscle

NY Sires

Yearling	Amount	S/G	State	Sire	Dam
Dante	\$355,000	CT	NY	Credit Winner	Michelle's Angel
The Perfect Lindy	\$320,000	CT	NY	Credit Winner	Highscore Kemp
Earn Your Wings	\$260,000	FT	NY	Credit Winner	Southwind Serena
New Sheriff N Town	\$175,000	FT	NY	Credit Winner	Vivica Hall
Curious De Vie	\$160,000	CT	NY	Credit Winner	So You De Vie
Timber	\$150,000	FP	NY	Art Major	BJ's Canouan
Nomomercy Bluechip	\$135,000	FP	NY	American Ideal	Mercy Mercy Mercy
Charlie's Man	\$130,000	CP	NY	Art Major	World Of Her Own
Winterberry	\$130,000	FT	NY	Conway Hall	Berry Nice Muscles
Noreaster Bluechip	\$125,000	FT	NY	Credit Winner	Southwind Catlin

Credit Winner was met very favorably by buyers, with the seasoned stallion's offspring fetching three of the top six prices in the sale and sweeping the top five spots among New York yearlings.

Seven of New York's top 10 yearlings were trotters, with Conway Hall siring one of the leaders and keeping Credit Winner from completely dominating. Pacing fillies, which sometimes generate softer prices than their colt counterparts, were the top two buys among New York-bred pacers. Art Major sired one of those, in addition to a top price-getting colt, while America Ideal sired the other classy filly.

STATE ELIGIBILITY COMPARED

State	Yearlings Sold	Average
NJ	38 Trotters	\$58,132 Trotters
	35 Pacers	\$41,657 Pacers
	73 Total	\$50,233 Total
NY	63 Trotters	\$53,587 Trotters
	77 Pacers	\$42,351 Pacers
	140 Total	\$47,407 Total
PA	147 Trotters	\$47,143 Trotters
	137 Pacers	\$43,978 Pacers
	284 Total	\$45,616 Total
ON	68 Trotters	\$35,926 Trotters
	66 Pacers	\$37,606 Pacers
	134 Total	\$36,754 Total
KY	3 Trotters	\$20,333 Trotters
	4 Pacers	\$29,250 Pacers
	7 Total	\$25,429 Total
IN	4 Trotters	\$19,500 Trotters
	5 Pacers	\$16,000 Pacers
	9 Total	\$17,556 Total

While good-looking individuals from first-crop sires often garner high prices, this sale showed the story of buyers willing to pay top price for already proven stallions. The established New York stallions were the ones who continued to lead the ranks in the state as well.

New York yearlings had a very strong showing at this sale, buoyed by robust prices for proven and established sires. New York ranked second in average sales by state eligibility. Reliable stallions, along with a strong Sire Stakes program, continues to draw buyers to these yearlings.

SIRE AVERAGES

Overall (Top 20 with at least 4	yearlings in sale)
---------------------------------	--------------------

Sire	Gait	St	No.	Average	Top Price—Yearling (Dam)
Somebeachsomewhere	Р	PA	30	\$89,167	\$210,000Some Fancy Filly (Fancy Filly)
Muscle Hill	T	NJ	26	\$70,192	\$340,000Winter Harbor (Spectacular Bay)
Credit Winner	T	NY	33	\$70,182	\$355,000Dante (Michelle's Angel)
Kadabra	T	ON	19	\$67,737	\$400,000Bene Bene (Pizza Dolce)
Cantab Hall	T	PA	33	\$64,394	\$400,000Prince De Vie (Dream Angel)
Sportswriter	Р	ON	12	\$58,750	\$170,000Warrawee Ruthless (Great Memories)
Donato Hanover	T	PA	39	\$50,872	\$150,000Iron Lady (Streak)
Rock N Roll Heaven	P	NY	11	\$50,545	\$107,000Electronica (Electric Fool)
Dragon Again	Р	PA	12	\$49,583	\$120,000IMAO Hanover (Ideal Weather)
Rocknroll Hanover	Р	NJ	29	\$49,207	\$325,000Sonoma Valley (Art's Vintage)
Art Major	P	NY	26	\$47,192	\$150,000Timber (BJ's Canouan)
Western Ideal	Р	PA	16	\$46,938	\$120,000Sofer (On The Catwalk)
Conway Hall	T	NY	11	\$46,000	\$130,000Winterberry (Berry Nice Muscles)
Well Said	Р	PA	23	\$43,261	\$105,000Satisfy My Soul (Dolphins Can Talk)
Yankee Glide	T	PA	28	\$42,679	\$200,000McCormick (Southern Senorita)
Andover Hall	T	PA	23	\$42,348	\$200,000No Miedo Blue Chip (Hustle N Muscle)
American Ideal	P	NY	20	\$41,700	\$135,000Nomomercy Bluechip (Mercy Mercy)
Bettor's Delight	Р	ON	23	\$41,304	\$85,000Southwind Savage (Southwind Solara)
Shadow Play	Р	ON	9	\$36,778	\$92,000Life Book (Give Me Life)
Roll With Joe	P	NY	17	\$35,235	\$115,000Rollaroundtheworld (Inanotherworld)

New York Sires (Top 10 with at least 2 yearlings in sale)

Sire	Gait	No.	Average	Top Price—Yearling (Dam)
Credit Winner	T	33	\$70,182	\$355,000Dante (Michelle's Angel)
Rock N Roll Heaven	Р	11	\$50,545	\$107,000Electronica (Electric Fool)
Art Major	Р	26	\$47,192	\$150,000Timber (BJ's Canouan)
Conway Hall	T	11	\$46,000	\$130,000Winterberry (Berry Nice Muscles)
American Ideal	Р	20	\$41,700	\$135,000Nomomercy Bluechip (Mercy Mercy Mercy)
Crazed	T	2	\$36,000	\$37,000Love Crazy Love (Love U Overandover)
Roll With Joe	Р	17	\$35,235	\$115,000Rollaroundtheworld (Inanotherworld)
Lucky Chucky	T	12	\$30,167	\$80,000Luck By Lindy (Lindy Of My Dreams)
Artiscape	Р	3	\$15,000	\$25,000Retire Rich (Balasun)
Broad Bahn	T	4	\$12,500	\$17,000Fancy Broad (Francy Crown)

New York sires ranked as six of the top 20 by average — that's 30%. New York's proven trotting sire Credit Winner had the third highest average overall and second-crop pacing sire Rock N Roll Heaven was number eight in over-all averages and number three in pacing averages.

CONCLUSION

While the middle market of last year's sale was where major increases were seen, this year's sale found the top and bottom receiving improved prices. While it is important for breeders that all segments of the market are met favorably by buyers, it is encouraging to see that the upper levels continue to generate high prices and that the lower level still provides value to breeders.

New York bred yearlings performed well at the Lexington sale again this year, outpacing the overall average by more than \$3,000. The sale continued to demonstrates that New York yearlings remain very desirable as proven sires were sought after. A strong sire stakes program and desirable stallions were necessary for yearlings to sell well.

Additionally, this sale showed that buyers were seeking fillies, boosting their average prices above last year's. This trend may be reflective of both the equality offered for both genders in the New York Sire Stakes racing program and the ability of New York stallions to produce good broodmares for the future and their ability to retain post-racing career value.

The Lexington sale is a key indicator for the Harrisburg sale in early November, which is the largest forum for New York yearlings this year, with 230 New York-breds cataloged.



Morrisville Fall Yearling Sale

Sunday, Sept. 21, 2014 Morrisville, NY

Sale Report by Harness Horse Breeders of New York State for Agriculture and New York State Horse Breeding Development Fund

OVERVIEW

Overall, the Morrisville Fall Yearling Sale was strong, with a 4.6% increase in average over last year and a 10% increase for New York-eligibles. This sale typically catalogs mostly New York-bred yearlings and that was the case again this year, with 113 of the 130 individuals sold eligible in the state.

The catalog attracted buyers as there was plenty of bidding to boost the overall sale prices, including an \$85,000 top bid for a trotting filly. This compares to a \$59,000 top bid last year for a trotting colt.

Below is a more detailed analysis of the sale and comparison to last year.

SALE SUMMARY

		2103			2	014	
	Number Sold	Average Price	Gross	Number Sold	Average Price	Gross	Notes
All Yearlings	125	\$10,246	\$1,280,800	130	\$10,715	\$1,392,900	4.6% increase in average
							over 2013
NY Yearlings	115	\$10,610	\$1,220,100	113	\$11,667	\$1,306,700	10% increase in average over 2013

After trimming the catalog size down for 2013, the sale maintained a similar number of horses this year and was able to generate an improved average. While overall the sale average increased just under 5%, the New York-bred average increased by double that, a strong 10%. For breeders of New York horses, this equated to an extra \$1,000 per yearling on average.

New York-bred yearlings made up 87% of the total catalog and 94% of the total gross sales. The 17 non-NY-bred yearlings averaged just \$4,835, demonstrating a much greater value for those yearlings nominated to the New York program.

As the economy continues to recover, this sale offers an early look at what could be a buoyed market driven by continued demand for NY-bred yearlings and a tighter supply due to a slightly smaller crop.

SEX AND GAIT COMPARATIVES

NY Sires

Group	Number Sold	Average Price	Top Price	\$10,000+
Pacing Colts	20	\$8,550	\$25,000	7
Pacing Fillies	21	\$5,652	\$11,000	2
Trotting Colts	36	\$14,444	\$42,000	23
Trotting Fillies	36	\$13,917	\$85,000	17
Total	113	\$11,667	\$85,000	49

The trotting sector led the sale and brought 82% of the prices at or above \$10,000, even though they represented 64% of the yearlings. Although a trotting filly brought the top price of \$85,000, trotting colts had the strongest average at \$14,444. Trotting colts also had the most individuals selling for \$10,000 or more, with 64% of those cataloged selling for at least five digits.

The pacing yearlings represent a smaller class than in recent years. As usual, pacing colts had a higher average than pacing fillies, including a top price of \$25,000.

TOP 10 YEARLINGS BY SALE PRICE

Yearling	Amount	G/S	State	Sire	Dam
Royal Encore	\$85,000	TF	NY	RC Royalty	Spin The Planet
Reve Royale	\$42,000	TC	NY	RC Royalty	Dream Street
One Way To Win	\$40,000	TF	NY	Conway Hall	Winners Only
Dazzling Dollars	\$35,000	TF	NY	Cash Hall	Designed To Dazzle
HS Deroy	\$30,000	TC	NY	RC Royalty	Decanter
Royal Treason	\$26,000	TF	NY	RC Royalty	Art of Deception
Carlos Danger	\$25,000	PC	NY	American Ideal	Natchitoches
Screaming Conway	\$25,000	TC	NY	Conway Hall	Screaming Awesome
I'M The Judge	\$25,000	TC	NY	Credit Winner	Judge Judy
No Rules Blue Chip	\$25,000	TC	NY	Lucky Chucky	Twin B Sierra

New York-bred yearlings completely dominated the top ten prices at this sale. Trotters easily controlled the top prices and only one pacer cracked the top 10 list. Among the top-priced trotters, five different stallions are represented, demonstrating that buyers are interested in the depth of the sire lines available in New York. However, RC Royalty, offering his fifth crop, had four of the top six yearlings.

The top price at the 2012 sale was \$45,000, in 2013 it was \$59,000, and this year \$85,000. The fact that buyers are willing to spend more for top individuals is encouraging for breeders selecting this venue and demonstrates a strong bidding population.

SIRE AVERAGES

New York Sires (at least 2 yearlings)

Sire	Gait	No.	Average	Top Price—Yearling (Dam)
Cash Hall	T	4	\$23,750	\$35,000Dazzling Dollars (Designed to Dazzle)
Conway Hall	T	7	\$19,000	\$40,000One Way To Win (Winners Only)
RC Royalty	T	20	\$18,125	\$85,000Royal Encore (Spin The Planet)
Credit Winner	T	3	\$17,000	\$25,000I'M The Judge (Judge Judy)
Broad Bahn	T T	4	\$15,375	\$20,000Levi's Boy (Kim's Big Crown) \$20,000Broad and Wild (River Runs Wild)
Rock N Roll Heaven	Р	3	\$12,667	\$18,000Steuben Dancer (Letsgobacktobed)
Lucky Chucky	T T	13	\$12,423	\$25,000No Rules Blue Chip (Twin B Sierra) \$25,000Julies Renegade (Julieannie)
Art Major	Р	2	\$11,500	\$17,000-Nowhining Bluechip (Find A Happy Place)
American Ideal	Р	4	\$11,000	\$25,000Carlos Danger (Natchitoches)
Crazed	T	16	\$9,250	\$19,000My Lindy's Crazy (My Lady Lindy)

Offspring of proven trotting stallions received the highest sales average, with Cash Hall scoring a hefty \$23,750 average price. Fellow established stallions Conway Hall and RC Royalty rounded out the top three.

First-crop stallion Broad Bahn's four yearlings were welcomed by buyers, who paid a \$15,375 average to take them home. The Hambletonian champion and winner of more than \$1.5 million had the fifth highest average at the sale.

Rock N Roll Heaven, whose second crop was on the sales block, was the leading pacing sire by average. His \$12,667 average was the sixth highest overall in the sale. Veteran pacers Art Major and American Ideal also had top 10 averages.

CONCLUSION

The Morrisville Sale is the first significant event each year to gauge how New York yearlings will sell before the larger select yearling sales in the fall. An average that continues to climb and an increase in the top price again this year certainly provided a positive sign.

The trotting sector continues to be markedly stronger than the pacing sector in this sale, despite a proportionally smaller class of pacers. While one new stallion was able to come out of the gate strong with his first offering, established stallions in both the trotting and pacing ranks continue to claim the top prices and offer breeders marketable and reliable options.

Advertising & Promotion

In 2014, the Agriculture and New York State
Horse Breeding Development Fund developed
an online ad campaign to promote New York
bred horses and their successful endeavors
on the racetracks. This ad campaign
focused solely on NY bred horses. The ads
provided New York Sire Stakes breeding
information, yearling sales promotions
and also included NY Bred horse's racing
accomplishments at the state, national
and international level.







A New York-Bred Aces the Pace in World record time!

In one of the biggest 3-year-old pacing tests on the calendar,

New York-bred

He's Watching,

by American Ideal,

won the Meadowlands Pace!

Congratulations to his connections: breeders Brittany Farms, Bob Burgess and Karin Olsson Burgess, owners Menary Racing Inc., Brad Gray, Michael Guerriero and Muscara Racing Trust, trainer Dave Menary and driver Tim Tetrick.



For more information contact:
Agriculture and New York State Horse Breeding Development Fund
One Broadway Center, Suite 602 | Schenectady, NY 12305
518-785-5858 | www.nysirestakes.com

Advertising & Promotion

Promotional items were also distributed to racetrack attendees on nights that New York Sire Stakes were held. Information about the Agriculture and New York State Horse Breeding Development Fund and the New York Sire Stakes breeding and racing program was also made available.



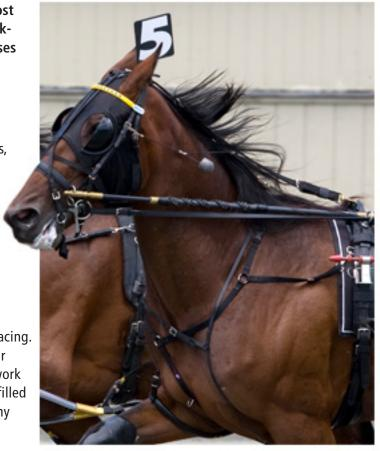
2014 New York Sire Stakes Leaderboards

The New York Sire Stakes Series is the most competitive division with the most talented New Yorkbred 2 and 3-year old horses vying for enhanced purses at pari-mutuel tracks statewide.

The Excelsior Series with "A" and "B" divisions are designed for late blooming 2 and 3-year old horses. This slightly less competitive series gives owners, drivers, and trainers the opportunity to race their developing horseswhile earning money.

The State Fair races are incorporated into the NYSS with featured meets held at Tioga Downs, Vernon Downs and Goshen Historic Track.

The County and Town Fair circuit has long been the "grassroots" start for future stars in harness racing. Owners, trainers and drivers all get their start on the fair circuit. This is also where owners can get close to and work with their animals. New York County Fair races have fulfilled their promise as a starting place for new owners as many progress on to racing at the pari-mutuel racetracks.





Top Earning NYSS 3-Year-Old Trotters

NYSS -- 3-Year-Old Trotting Colts

HORSE	SIRE	STARTS	1-2-3-4-5	NYSS EARNINGS	2014 EARNINGS
Gural Hanover	Crazed	9	8-0-1-0-0	\$378,788	\$421,513
Flyhawk El Durado	Conway Hall	9	5-1-2-1-0	\$245,473	\$310,711
Cash Me Out	Cash Hall	9	2-4-2-0-1	\$170,627	\$190,762
Zoey De Vie	Conway Hall	8	1-5-0-1-0	\$162,003	\$176,403
Expressive Action	Conway Hall	8	1-2-2-0-2	\$86,334	\$243,346
Daley Lovin	Conway Hall	9	0-0-3-3-2	\$73,156	\$103,641
Royal Max	RC Royalty	5	0-3-1-0-0	\$70,290	\$81,072
Lukas Hall	Conway Hall	7	1-1-0-2-0	\$62,510	\$79,345
Mister Anson	Conway Hall	6	0-0-3-2-1	\$44,139	\$60,809
Hallanet	Cash Hall	8	0-0-2-2-2	\$36,603	\$76,498
High Q	Conway Hall	5	0-1-0-1-2	\$25,622	\$32,346
Karets	American Mike	7	0-0-0-2-2	\$15,388	\$41,650
Wild And Crazy Guy	Crazed	2	0-1-0-0-0	\$14,775	\$106,908
JS Trotting Bob	CR Excalibur	3	0-0-1-1-0	\$11,996	\$14,152
The Lindy Treaty	Conway Hall	2	0-0-0-2-0	\$9,632	\$43,687
Elegante Attire	Conway Hall	2	0-0-1-0-0	\$7,092	\$20,907
Commissioner Daley	Conway Hall	1	0-0-0-0-1	\$5,575	\$66,238
Crazzycrazzy	Crazed	1	0-0-0-1-0	\$4,992	\$34,930
River Forest	Conway Hall	1	0-0-0-0-1	\$3,120	\$11,524
Cash For Gold	Cash Hall	2	0-0-0-0-1	\$3,120	\$8,360

NYSS -- 3-Year-Old Trotting Fillies

HORSE	SIRE	STARTS	1-2-3-4-5	NYSS EARNINGS	2014 EARNINGS
Market Rally	Cash Hall	9	7-1-0-0-0	\$375,40	\$421,629
Cutup Hanover	Crazed	8	1-1-2-1-1	\$139,716	\$156,716
L Dees Scripture	Credit Winner	9	1-1-1-5-0	\$122,801	\$126,786
Glowngold	Conway Hall	8	2-1-1-0-2	\$121,040	\$147,441
Avalicious	RC Royalty	9	3-0-1-1-1	\$113,560	\$198,240
Annies List	Conway Hall	9	0-4-1-1-2	\$110,796	\$150,231
Driving Miss Crazy	Crazed	8	2-1-0-0-1	\$109,275	\$124,317
Beauty of Gray	Conway Hall	8	0-5-0-0-0	\$95,413	\$113,455
Maud Blue Chip	Credit Winner	8	0-0-4-1-1	\$53,025	\$55,681
Lady With Credit	Credit Winner	4	1-0-2-0-0	\$49,674	\$52,799
Gammy's Girl	Conway Hall	7	0-1-0-2-2	\$37,128	\$42,353
Crediama	Credit Winner	6	0-0-1-2-1	\$28,184	\$151,846
Do You Believe	Crazed	2	0-1-0-1-0	\$22,374	\$53,324
Lindys Crazy Dolly	Crazed	5	0-0-1-1-2	\$20,669	\$25,795
Share My Secret	Conway Hall	1	0-2-0-0-0	\$15,325	\$15,325
Flyhawk Falina	Cash Hall	6	0-0-1-0-1	\$11,670	\$16,056
Slice Slice Baby	Conway Hall	2	0-0-1-0-1	\$10,608	\$45,672
Winning Pursuit	Credit Winner	4	0-0-1-0-1	\$10,157	\$13,057
Bryan's Angel	Cash Hall	2	0-0-0-1-0	\$4,904	\$13,574
Keep The Cash	Cash Hall	1	0-0-0-1-0	\$4,728	\$26,725

^{*}Horses in bold were the champions in their division — earnings to 11/22/14

Top Earning NYSS 3-Year-Old Pacers

NYSS -- 3-Year-Old Pacing Colts

HORSE	SIRE	STARTS	1-2-3-4-5	NYSS EARNINGS	2014 EARNINGS
All Bets Off	Bettor's Delight	5	4-1-0-0-0	\$190,175	\$908,625
Stay Up Late	Artiscape	8	2-2-1-2-1	\$131,917	\$160,086
Western Conquest	American Ideal	8	2-2-1-2-0	\$121,752	\$173,822
Forty Five Red	If I Can Dream	9	1-2-2-2	\$97,991	\$147,923
Twin B Speedo	Art Major	9	1-3-1-2-2	\$94,801	\$159,309
Sir Sam's Z Tam	Bettor's Delight	8	1-3-2-0-1	\$79,586	\$85,211
Capital Account	American Ideal	5	1-2-1-0-0	\$70,792	\$250,538
Jeneral Patton	Art Major	4	2-0-0-2-0	\$66,232	\$83,252
Moliere Hanover	Art Major	9	1-2-2-0-1	\$61,999	\$96,594
Winds Of Change	American Ideal	6	1-1-1-1-2	\$60,157	\$151,160
El Bloombito	American Ideal	8	2-0-1-1-2	\$57,602	\$68,727
Neat	Art Major	8	0-2-2-1-3	\$52,147	\$121,423
Twin B Tenacious	Bettor's Delight	6	1-0-2-0-2	\$52,116	\$82,177
Natural Leda	Bettor's Delight	6	1-0-0-4-1	\$49,205	\$83,265
Big Boy Dreams	If I Can Dream	4	1-1-2-0-0	\$47,621	\$261,770
Ideal Cowboy	American Ideal	3	1-1-0-0-0	\$47,375	\$76,385
Keystone Honor	Bettor's Delight	8	0-1-3-1-1	\$39,004	\$82,968
Murder He Wrote	Kenneth J	2	1-0-0-0-1	\$32,165	\$79,610
For A Bettor Time	Bettor's Delight	5	1-0-1-0-0	\$26,824	\$79,997
I'm All	Bettor's Delight	5	0-1-1-0-1	\$21,630	\$32,725

NYSS -- **3-Year-Old Pacing Fillies**

SIRE	STARTS	1-2-3-4-5	NYSS EARNINGS	2014 EARNINGS
American Ideal	5	3-2-0-0-0	\$198,400	\$263,794
American Ideal	8	3-4-1-0-0	\$172,742	\$199,930
Art Major	9	2-4-1-1-0	\$115,667	\$171,911
Art Major	4	2-0-1-1-0	\$89,288	\$413,493
Bettor's Delight	9	2-1-0-0-4	\$86,955	\$115,898
Bettor's Delight	6	2-1-1-0-0	\$77,575	\$152,155
Art Major	9	2-0-4-2-0	\$70,923	\$98,523
Art Major	7	1-1-1-2-1	\$65,580	\$103,475
Bettor's Delight	8	1-0-1-1-0	\$64,678	\$74,882
American Ideal	7	1-1-1-2-1	\$58,058	\$61,723
Bettor's Delight	4	1-1-0-2-0	\$56,557	\$83,272
If I Can Dream	7	1-0-0-1-2	\$44,855	\$76,486
Art Major	5	0-2-1-2-0	\$39,149	\$50,470
Bettor's Delight	3	1-2-0-0-0	\$38,088	\$55,137
Bettor's Delight	7	0-2-1-0-0	\$36,832	\$67,817
American Ideal	7	1-0-1-2-0	\$32,281	\$71,276
Art Major	5	0-1-1-1-0	\$29,294	\$62,174
American Ideal	7	0-1-1-0-4	\$24,684	\$82,774
Art Major	1	1-0-0-0-0	\$20,650	\$315,284
Art Major	5	0-0-3-0-2	\$20,379	\$28,359
	American Ideal American Ideal Art Major Art Major Bettor's Delight Bettor's Delight Art Major Art Major Bettor's Delight American Ideal Bettor's Delight If I Can Dream Art Major Bettor's Delight If Settor's Delight If Settor's Delight American Ideal Art Major Bettor's Delight American Ideal Art Major American Ideal Art Major	American Ideal American Ideal American Ideal Art Major Art Major Bettor's Delight Bettor's Delight Art Major Art Major Art Major Bettor's Delight American Ideal American Ideal If I Can Dream Art Major Bettor's Delight Art Major Art Major Art Major Art Major Bettor's Delight Art Major Art Major Art Major American Ideal Art Major	American Ideal 5 3-2-0-0-0 American Ideal 8 3-4-1-0-0 Art Major 9 2-4-1-1-0 Art Major 4 2-0-1-1-0 Bettor's Delight 9 2-1-0-0-4 Bettor's Delight 6 2-1-1-0-0 Art Major 9 2-0-4-2-0 Art Major 7 1-1-1-2-1 Bettor's Delight 8 1-0-1-1-0 American Ideal 7 1-1-1-2-1 Bettor's Delight 4 1-1-0-2-0 If I Can Dream 7 1-0-0-1-2 Art Major 5 0-2-1-2-0 Bettor's Delight 3 1-2-0-0-0 Bettor's Delight 7 0-2-1-0-0 American Ideal 7 1-0-1-2-0 Art Major 5 0-1-1-1-0 American Ideal 7 0-1-1-0-4 Art Major 1 1-0-0-0-0	American Ideal 5 3-2-0-0-0 \$198,400 American Ideal 8 3-4-1-0-0 \$172,742 Art Major 9 2-4-1-1-0 \$115,667 Art Major 4 2-0-1-1-0 \$89,288 Bettor's Delight 9 2-1-0-0-4 \$86,955 Bettor's Delight 6 2-1-1-0-0 \$77,575 Art Major 9 2-0-4-2-0 \$70,923 Art Major 7 1-1-1-2-1 \$65,580 Bettor's Delight 8 1-0-1-1-0 \$64,678 American Ideal 7 1-1-1-2-1 \$58,058 Bettor's Delight 4 1-1-0-2-0 \$56,557 If I Can Dream 7 1-0-0-1-2 \$44,855 Art Major 5 0-2-1-2-0 \$39,149 Bettor's Delight 7 0-2-1-0-0 \$36,832 American Ideal 7 1-0-1-2-0 \$32,281 Art Major 5 0-1-1-1-0-4 \$24,684 Art Major 1 1-0-0-0-0 \$20,650

^{*}Horses in bold were the champions in their division — earnings to 11/22/14

Top Earning NYSS 2-Year-Old Trotters

NYSS -- 2-Year-Old Trotting Colts

HORSE	SIRE	STARTS	1-2-3-4-5	NYSS EARNINGS	2014 EARNINGS
Crazy Wow	Crazed	5	3-0-0-2-0	\$170,169	\$232,928
Buen Camino	Cash Hall	7	4-1-1-1-0	\$152,339	\$152,338
Wings Of Royalty	RC Royalty	8	2-2-3-0-1	\$122,702	\$126,67
Insomniac	Crazed	9	2-4-1-0-1	\$111,856	\$115,059
Gabe The Bear Dean	Lucky Chucky	8	3-1-0-4-0	\$95,488	\$108,16
Mambo Blue Chip	Lucky Chucky	8	3-1-1-10	\$74,830	\$74,829
Royal Deceptor	RC Royalty	8	2-2-2-1-0	\$70,802	\$70,802
Andy Ray	Crazed	7	2-1-0-0-0	\$60,791	\$62,303
Sugarmakesmecrazy	Crazed	3	2-0-1-0-0	\$52,547	\$68,043
Tidquist	Conway Hall	7	1-1-1-10	\$46,485	\$46,821
Pier Ho Exotic	Conway Hall	8	1-1-1-2-2	\$46,432	\$46,430
Royal Lad	RC Royalty	7	1-1-1-3	\$45,978	\$45,978
Credit Creation	Credit Winner	6	0-3-2-0-0	\$45,305	\$46,052
Drinksforthehouse	Conway Hall	8	0-2-1-1-2	\$30,662	\$33,310
Elusive Action	Conway Hall	7	0-2-0-1-1	\$23,582	\$23,582
Crazshana	Crazed	2	0-1-1-0-0	\$23,103	\$60,911
Commentary	Conway Hall	7	0-0-3-2-0	\$21,967	\$34,608
Azucar	Crazed	7	0-0-1-1-4	\$17,449	\$18,848
Eskimo Joe	Credit Winner	6	0-0-2-1-2	\$14,442	\$14,442
Stoneham	Lucky Chucky	2	1-0-0-0-0	\$13,625	\$13,625

NYSS -- 2-Year-Old Trotting Fillies

HORSE	SIRE	STARTS	1-2-3-4-5	NYSS EARNINGS	2014 EARNINGS
Barn Doll	Conway Hall	8	6-1-0-0-0	\$205,688	\$207,787
Nunkeri	Lucky Chucky	7	2-5-0-0-0	\$123,754	\$128,303
Concentration	Conway Hall	9	4-2-0-1-0	\$108,621	\$159,505
Betcha	Cash Hall	9	2-2-1-3-1	\$80,759	\$80,757
Pig Hunt	Conway Hall	7	3-0-1-2-0	\$69,787	\$77,248
Kaliska	Credit Winner	9	2-3-1-1-1	\$65,274	\$68,320
Summer Scent	Malabar Man	8	1-2-2-2-1	\$61,416	\$64,565
Zanna Blu	RC Royalty	9	2-2-1-2-1	\$59,927	\$61,326
Shaqline	Credit Winner	4	2-1-1-0-0	\$52,765	\$124,648
Miss B'ville J	RC Royalty	7	2-1-0-1-0	\$45,494	\$47,017
Counsellor AS	Conway Hall	7	2-0-0-0-2	\$44,141	\$50,920
Stirling Debutant	Credit Winner	7	1-2-0-0-3	\$39,575	\$39,573
Frou Frou	Conway Hall	7	1-2-1-0-1	\$39,286	\$39,286
Dancewithme Chuck	Lucky Chucky	8	1-1-1-2-0	\$33,703	\$38,550
Summers Windsong	RC Royalty	8	0-2-4-0-0	\$30,389	\$40,179
Duolectra	Crazed	5	0-2-1-1-0	\$29,233	\$29,233
Northern Obsession	Conway Hall	8	0-1-4-1-1	\$26,814	\$27,588
Cherry Crown Jewel	RC Royalty	7	1-0-2-1-0	\$25,700	\$25,699
Make It Blue Chip	Crazed	8	0-1-2-1-2	\$21,718	\$21,718
Hot Start	Lucky Chucky	4	1-0-1-0-2	\$19,953	\$47,718

^{*}Horses in bold were the champions in their division

earnings to 11/22/14

Top Earning NYSS 2-Year-Old Pacers

NYSS -- 2-Year-Old Pacing Colts

HORSE	SIRE	STARTS	1-2-3-4-5	NYSS EARNINGS	2014 EARNINGS
Cartoon Daddy	Art Major	7	4-1-0-1-0	\$195,443	\$282,5230
Berkley	Art Major	9	1-3-2-1-0	\$112,996	\$118,470
Southwind Masimo	Bettor's Delight	6	4-0-2-0-0	\$112,481	\$120,243
Bet You	Bettor's Delight	8	2-4-0-0-1	\$90,435	\$145,463
Americanprimetime	American Ideal	8	3-1-0-1-0	\$75,472	\$75,472
Betting Exchange	Bettor's Delight	6	2-1-1-1-0	\$66,125	\$83,188
Azorean Art	Art Major	6	2-1-1-1-1	\$62,656	\$62,656
Aimo Hanover	Artiscape	9	2-0-0-0-4	\$53,337	\$53,336
Play The Field	Bettor's Delight	8	0-2-4-1-0	\$43,070	\$43,070
Oneisalonelynumber	Bettor's Delight	7	1-2-0-1-0	\$35,431	\$42,931
Freedonformysoul	If I Can Dream	5	2-0-3-0-0	\$32,021	\$54,401
K Ryan Blue Chip	Art Major	8	0-2-3-1-0	\$31,558	\$31,558
We Think Alike	If I Can Dream	8	0-1-1-3-3	\$29,596	\$30,748
American Crossroad	American Ideal	5	0-1-1-1-2	\$28,591	\$47,069
K-Rock	Rock N Roll Heaven	7	1-0-1-1-1	\$27,766	\$35,826
Penji Hanover	Art Major	4	1-1-0-0-1	\$27,360	\$55,860
Ultimate G	Rock N Roll Heaven	7	0-2-0-2-2	\$26,157	\$27,077
Lone Survivor	Art Major	2	1-1-0-0-0	\$24,275	\$64,959
My Spirit Soars	Bettor's Delight	7	1-0-1-1-2	\$23,277	\$23,277
Rockntouch	Rock N Roll Heaven	3	1-1-0-0-0	\$22,100	\$22,100

NYSS -- 2-Year-Old Pacing Fillies

HORSE	SIRE	STARTS	1-2-3-4-5	NYSS EARNINGS	2014 EARNINGS
Mosquito Blue Chip	Bettor's Delight	9	4-3-1-1-0	\$240,553	\$240,553
Sassa Hanover	Rock N Roll Heaven	8	6-1-0-0-1	\$163,991	\$485,591
Band of Angels	Rock N Roll Heaven	6	5-0-0-1-0	\$151,583	\$181,261
Bettor N Better	Bettor's Delight	8	4-2-1-0-0	\$123,545	\$225,090
Bossers Joy	Art Major	9	1-1-1-3-2	\$102,006	\$110,928
Heavenly Bride	Rock N Roll Heaven	7	0-3-2-2-0	\$72,822	\$119,345
My Little Delight	Bettor's Delight	9	1-2-3-0-2	\$66,873	\$82,560
Devil Child	American Ideal	7	0-3-0-2-1	\$43,957	\$54,361
Our Hot Majorette	Art Major	4	1-1-0-1-1	\$38,489	\$41,249
Heavens Legacy	Rock N Roll Heaven	8	0-1-2-2-2	\$34,008	\$35,283
Zip Code Envy	Rock N Roll Heaven	6	0-2-1-0-2	\$33,276	\$57,377
Bin N Heaven	Rock N Roll Heaven	3	1-1-0-0-0	\$30,445	\$36,056
Bettor Be Steppin	Bettor's Delight	2	1-0-1-0-0	\$29,328	\$298,643
Ameritime	American Ideal	4	0-2-1-0-0	\$28,522	\$42,158
Crucial Moment	Bettor's Delight	7	0-2-0-1-0	\$22,563	\$25,362
She's Heavenly	Rock N Roll Heaven	4	1-0-0-1-0	\$17,905	\$27,525
Heaven On Earth	Rock N Roll Heaven	6	0-0-1-2-1	\$16,738	\$26,298
Bullville Maggie	Bettor's Delight	4	0-0-2-1-1	\$14,926	\$24,159
Fan Mail	American Ideal	3	0-1-1-0-1	\$13,618	\$19,472
Yes You Can	If I Can Dream	3	0-0-1-1-1	\$10,412	\$22,43

^{*}Horses in bold were the champions in their division — earnings to 11/22/14

Top Earning Excelsior 3-Year-Old Trotters

Excelsior 3-Year-Old Trotting Colts	Exce	lsior	3-Year-Old	Trotting	Colts
-------------------------------------	------	-------	------------	----------	-------

HORSE	SIRE	STARTS	1-2-3-4-5	EX EARNINGS	2014 EARNINGS
Commissioner Daley	Conway Hall	9	5-1-1-0-1	\$53,111	\$66,338
Genius At Work	Credit Winner	8	3-2-1-2-0	\$36,973	\$49,767
Flyhawk Thriller	Cash Hall	10	4-1-1-2-0	\$35,990	\$61,860
General Bill Brown	Crazed	6	3-0-0-0-1	\$21,150	\$31,895
Engaged At Lexington	Conway Hall	9	6-0-0-0-2	\$20,660	\$21,155
Crazzycrazzy	Crazed	5	2-2-0-0-0	\$19,075	\$34,930
Avivas Winner	Credit Winner	9	1-1-2-1-4	\$18,752	\$24,954
Winbak Glory	Malabar Man	5	4-0-0-0-2	\$14,310	\$15,973
Crazolo	Crazed	6	2-0-0-0-1	\$12,990	\$21,902
Cabo San Lukas	Conway Hall	7	2-2-2-1-0	\$12.129	\$16.576

Excelsior -- 3-Year-Old Trotting Fillies

HORSE	SIRE	STARTS	1-2-3-4-5	EX EARNINGS	2014 EARNINGS
Dreamsteeler	Cash Hall	8	8-0-0-0-0	\$63,750	\$64,360
Emiliana	Cash Hall	10	3-1-3-3-0	\$33,525	\$38,280
Maiden Knight	Conway Hall	8	1-2-2-1-0	\$23,975	\$38,439
Do You Believe	Crazed	6	3-1-0-0-0	\$22,125	\$53,324
Two Smart	CR Excalibur	7	2-2-2-0-1	\$22,091	\$32,144
How Bout Cash	Cash Hall	10	1-3-3-1-1	\$22,050	\$33,017
Slice Slice Baby	Conway Hall	5	2-1-1-1-0	\$21,024	\$45,672
Driving Me Lindy	Crazed	8	4-3-0-0-0	\$18,175	\$33,904
Brookside Lily	RC Royalty	8	1-3-0-1-0	\$16,808	\$23,668
Little Baby Peanut	Conway Hall	4	1-1-1-0-0	\$11,062	\$13,318

Excelsior -- 3-Year-Old Pacing Colts

HORSE	SIRE	STARTS	1-2-3-4-5	EX EARNINGS	2014 EARNINGS
Archetto Hanover	Bettor's Delight	8	5-2-0-0-1	\$54,955	\$65,080
Murder He Wrote	Kenneth J	7	4-2-0-0-1	\$40,445	\$79,610
Cabbie's Delight	Bettor's Delight	10	4-3-0-1-1	\$33,554	\$44,834
Believinthespirit	Art Major	6	4-1-0-0-0	\$28,450	\$48,252
Ideal Willie	American Ideal	7	1-2-2-2-0	\$20,406	\$39,336
Youwillwishyouhad	Artiscape	9	4-3-1-0-1	\$19,615	\$47,062
American Bull	American Ideal	7	4-3-0-0-0	\$19,500	\$55,694
Bettorever	Bettor's Delight	7	1-1-3-1-0	\$19,097	\$34,697
Double Your Bet	Bettor's Delight	9	0-3-3-1-2	\$18,007	\$42,707
China Dream	If I Can Dream	10	1-2-1-2-1	\$16,823	\$26,023

Excelsior -- 3-Year-Old Pacing Fillies

HORSE	SIRE	STARTS	1-2-3-4-5	EX EARNINGS	2014 EARNINGS
Expose	Artiscape	5	3-1-0-0-1	\$38,955	\$83,985
Just Fine	Art Major	5	2-1-1-0-0	\$25,400	\$36,470
Mean Pauline	If I Can Dream	9	2-3-1-0-0	\$24,590	\$49,312
Ubettorbeturlife	Bettor's Delight	8	2-2-1-1-1	\$23,645	\$55,952
Whimsies	Art Major	9	3-0-1-2-1	\$19,769	\$22,444
Anty Entity	Bettor's Delight	9	5-1-2-0-0	\$19,596	\$30,426
Aritzia Hanover	Bettor's Delight	9	2-5-1-1-0	\$16,161	\$33,452
Anegada	American Ideal	5	1-1-1-1	\$15,874	\$62,678
Scirocco Miley Kay	American Ideal	8	1-1-1-3	\$13,959	\$21,029
Call Jessica LE	Art Major	6	1-1-21-0	\$13,586	\$44,300

^{*}Horses in bold were the champions in their division — earnings to 11/22/14

Top Earning Excelsior 2-Year-Old Trotters

Excelsior	2-Year-Old	Trotting	Colts
------------------	------------	-----------------	-------

HORSE	SIRE	STARTS	1-2-3-4-5	EX EARNINGS	2014 EARNINGS
Progression	Credit Winner	9	4-3-1-0-0	\$52,586	\$61,994
Crazshana	Crazed	6	4-1-0-1-0	\$37,808	\$60,911
Guilty Man	Malabar Man	9	2-2-3-1-0	\$27,134	\$27,134
Titanium	Conway Hall	5	3-1-0-0-1	\$24,475	\$34,456
Abir Hanover	Credit Winner	5	4-0-0-0-0	\$22,250	\$22,250
Sammy De Vie	Credit Winner	9	0-6-0-0-2	\$20,330	\$20,330
Mythology Blue Chip	Crazed	9	0-3-2-3-0	\$19,455	\$26,955
Lucky Budd	Lucky Chucky	5	2-0-0-2-1	\$15,554	\$15,554
Lucky Pablo	Lucky Chucky	8	1-1-3-1-0	\$15,113	\$15,113
Jaeburn Hanover	Credit Winner	6	2-0-0-0-2	\$13,960	\$13,960

Excelsior -- 2-Year-Old Trotting Fillies

HORSE	SIRE	STARTS	1-2-3-4-5	EX EARNINGS	2014 EARNINGS
Barn Girl	Cash Hall	8	7-1-0-0-0	\$63,775	\$68,423
Morcredit Bluechip	Credit Winner	7	3-2-0-1-1	\$35,068	\$35,068
Stand Up Babe	Sand Vic	8	2-1-1-0-2	\$20,259	\$20,259
The Cuse	Conway Hall	9	1-3-2-1-0	\$19,919	\$19,919
Define Royalty	RC Royalty	7	3-0-0-1-1	\$17,543	\$17,543
Culinary Delight	Crazed	9	0-2-4-1-0	\$17,338	\$21,298
She's So Into Me	Conway Hall	5	1-2-1-0-0	\$14,187	\$16,584
Meshugana Miss	Crazed	4	1-2-0-0-0	\$12,650	\$20,900
Queen Julia	Sand Vic	7	1-1-2-2-1	\$12,153	\$13,533
Dions Prayer	Prayer I Am	7	1-2-0-0-3	\$11,550	\$11,550

Excelsior -- 2-Year-Old Pacing Colts

HORSE	SIRE	STARTS	1-2-3-4-5	EX EARNINGS	2014 EARNINGS
Artistic Major	Art Major	8	6-1-0-1-0	\$58,449	\$58,449
Pop Icon	Bettor's Delight	6	1-4-1-0-0	\$27,048	\$28,448
Major Camby	Art Major	7	2-2-0-3-0	\$24,640	\$25,840
Julerica	American Ideal	8	3-0-1-0-2	\$23,504	\$23,504
Haydens Little Man	American Ideal	6	2-1-0-2-0	\$17,891	\$20,086
Howdoilivewithyou	If I Can Dream	9	1-2-3-0-1	\$17,877	\$20,037
Soto	Rock N Roll Heaven	5	2-1-0-1-0	\$16,891	\$28,487
Heaven Rocks	Rock N Roll Heaven	6	1-1-2-0-0	\$16,412	\$20,741
Mystical Pacer	Bettor's Delight	3	2-1-0-0-0	\$15,850	\$29,641
Perfect Bet	Bettor's Delight	6	1-1-2-1-0	\$13,602	\$25,918

Excelsior -- 2-Year-Old Pacing Fillies

HORSE	SIRE	STARTS	1-2-3-4-5	EX EARNINGS	2014 EARNINGS
Rock Me Gently	Rock N Roll Heaven	8	3-1-1-1-0	\$40,995	\$59,301
Hey Kobe	Bettor's Delight	8	3-4-0-1-0	\$40,832	\$43,334
Bugatti Beauty	Art Major	8	4-2-0-0-2	\$34,730	\$39,022
Jag Out	American Ideal	8	3-2-2-0-0	\$32,373	\$38,113
Moremercy Bluechip	Rock N Roll Heaven	4	3-0-0-0	\$19,050	\$19,050
Pop The Tags	Bettor's Delight	5	3-0-0-0	\$19,000	\$24,275
Town Temptress	Artiscape	8	1-2-1-1-1	\$18,419	\$20,819
Southwind Lea	Art Major	9	1-1-4-1-0	\$16,707	\$19,602
Pokerface	Art Major	9	0-3-4-1-0	\$16,653	\$17,853
Rock My World	Rock N Roll Heaven	6	3-0-1-1-1	\$16,175	\$20,685

^{*}Horses in bold were the champions in their division — earnings to 11/22/14

	Top Earning Cou	nty Fair 3-	Year-Olds	
	County Fairs 3-	-	g Colts	
HORSE	SIRE	STARTS	CF EARNINGS	2014 EARNINGS
Stirling Cadet	Conway Hall	8	\$15,075	\$49,868
Sanskrit	Crazed	9	\$10,438	\$13,599
Ancient vic	Sand vic	9	\$5,983	\$6,800
Bosak	Crazed	8	\$5,408	\$9,896
Windrivin' Nails	Conway Hall	11	\$5,334	\$7,281
Deaks Sweet Rickie	Armbro Barron	7	\$5,161	\$5,161
Call Me Flyboy	Ilooklikemymom	6	\$4,451	\$4,901
DW's Danny	Incredible Abe	7	\$3,754	\$10,903
Lets Talk Cash	Cash Hall	5	\$3,347	\$4,711
Credit Craze	Crazed	6	\$2,683	\$6,317
	County Fairs 3-Y	/ear-Old Trotting	ı Fillies	
HORSE	SIRE	STARTS	CF EARNINGS	2014 EARNINGS
Barn Beauty	Cash Hall	7	\$12,633	\$19,051
Driving Me Lindy	Crazed	5	\$10,475	\$33,904
Deliciously Wicked	Big Apple Deli	11	\$6,390	\$6,390
Incredulous	Credit Winner	9	\$6,327	\$7,076
Pros And Cons	Conway Court	8	\$5,452	\$6,337
Interplanet Terri	Big Apple Deli	6	\$4,713	\$9,484
Moons Twilight	Cash Hall	8	\$4,430	\$6,721
Cashncarrie	Cash Hall	9	\$3,982	\$5,381
Pink Slipper	CR Excalibur	6	\$3,966	\$3,966
Red Cash	Cash Hall	4	\$2,598	\$6,061
HORSE	County Fairs 3-	Year-Old Pacing STARTS	Colts CF EARNINGS	2014 EARNINGS
Kingsmaninblack	Riverboat King	7	\$9,899	\$12,452
Sir ALTB Z Tam	If I Can Dream	9	\$8,577	\$15,995
Way To Go Fabieo	Noble Ability	9	\$7,420	\$11,061
Yankovitch Hanover	Artiscape	8	\$7,003	\$11,159
Ironbarbassy	Art Major	6	\$5,513	\$7,621
Stirling Cyclone	Art Major	7	\$5,408	\$10,871
Poker For A Dollar	Artist Stena	10	\$4,304	\$6,102
Dreaming Of Riches	If I Can Dream	10	\$3,316	\$8,903
Dreamingofmemories	If I Can Dream	9	\$2,963	\$3,336
Lincoln	Bettor's Delight	5	\$2,738	\$7,296
	County Fairs 3-	Year-Old Pacing	Fillies	
HORSE	SIRE	STARTS	CF EARNINGS	2014 EARNINGS
Inside The Glass	Artiscape	9	\$9,245	\$19,852
Olivia's Z Tam	Bettor's Delight	8	\$7,344	\$19,827
Aroma	Artiscape	8	\$6,268	\$10,504
Ideal Delight	American Ideal	7	\$5,983	\$7,028
Flying Fish	Passailed	11	\$5,739	\$14,698
Sassparilly Filly	Art Major	9	\$4,591	\$15,263
Hurrikaneeilishlyn	If I Can Dream	10	\$3,646	\$12,283
· ·		10		\$12,283 \$3,369
Hurrikaneeilishlyn Steuben Gypseysoul On The Rise	If I Can Dream Passailed Bettor's Delight		\$3,646 \$3,369 \$2,796	\$12,283 \$3,369 \$4,879

*Horses in bold were the champions in their division $\ --$ earnings to 11/12/14

	County Fairs 2-Yea	ar-Old Trottin	a Colts	
HORSE	SIRE	STARTS	CF EARNINGS	2014 EARNINGS
JATO	Big Apple Deli	10	\$16,851	\$16,851
Hall In The Cash	Cash Hall	9	\$7,020	\$7,020
Please Send Kash	Proud Cash	6	\$6,103	\$6,103
Apretension	Cash Hall	5	\$5,684	\$5,684
Heir To The Kingdom	Sand Vic	9	\$4,662	\$4,662
Fast N Loud	Conway Hall	6	\$3,155	\$3,155
Court's N Session	Conway Court	6	\$3,136	\$3,476
TR Connor	Conway Hall	3	\$2,313	\$5,647
Adorable Ben	Make It Hot	6	\$2,313	\$2,312
Crazy George	Crazed	8	\$2,273	\$2,273
crazy deorge	Clazea	0	¥2,213	ΨZ,Z13
	County Fairs 2-Yea	r-Old Trotting	n Fillias	
HORSE	SIRE	STARTS	CF EARNINGS	2014 EARNINGS
Amma Crazed	Crazed	10	\$9,574	\$12,052
Deaks Sweetie Pie	Sports Trophy Cash Hall	7	\$6,630	\$6,955
Ron's Coren		4	\$6,316	\$15,865
EJ's Last Dance	Conway Hall	9	\$6,230	\$7,285
Shinen'Time	Wrinkle In Time	6	\$5,335	\$5,862
Saint Misbehavin	Crazed	3	\$5,065	\$5,065
Grace E. Cash	Cash Hall	4	\$3,848	\$3,847
Lew's Baby	Conway Hall	9	\$3,748	\$3,748
Kens Machoprincess Maggie's Brand	Cash Hall CR Excalibur	7 5	\$3,514 \$2,805	\$3,514 \$3,188
	County Fairs 2-Ye	ar-Old Pacing	g Colts	
HORSE	County Fairs 2-Ye	STARTS	CF EARNINGS	
Cold Escape	SIRE Artiscape	STARTS 9	CF EARNINGS \$11,662	\$11,662
Cold Escape Adonis Bay	SIRE Artiscape If I Can Dream	STARTS 9 5	CF EARNINGS \$11,662 \$8,342	2014 EARNINGS \$11,662 \$8,342
Cold Escape Adonis Bay John Good	Artiscape If I Can Dream American Ideal	STARTS 9 5 6	\$11,662 \$8,342 \$7,133	\$11,662 \$8,342 \$7,133
Cold Escape Adonis Bay John Good Causedaveysaidso	Artiscape If I Can Dream American Ideal Artiscape	STARTS 9 5 6	\$11,662 \$8,342 \$7,133 \$6,530	\$11,662 \$8,342 \$7,133 \$7,169
Cold Escape Adonis Bay John Good Causedaveysaidso Gold Star Lambeau	SIRE Artiscape If I Can Dream American Ideal Artiscape Artiscape	STARTS 9 5 6 8 9	\$11,662 \$8,342 \$7,133 \$6,530 \$5,069	\$11,662 \$8,342 \$7,133 \$7,169 \$5,069
Cold Escape Adonis Bay John Good Causedaveysaidso Gold Star Lambeau Just A Good Deal	SIRE Artiscape If I Can Dream American Ideal Artiscape Artiscape Passailed	STARTS 9 5 6 8 9	\$11,662 \$8,342 \$7,133 \$6,530 \$5,069 \$3,794	\$11,662 \$8,342 \$7,133 \$7,169 \$5,069 \$3,794
Cold Escape Adonis Bay John Good Causedaveysaidso Gold Star Lambeau Just A Good Deal Slick Boat	Artiscape If I Can Dream American Ideal Artiscape Artiscape Artiscape Passailed Riverboat King	STARTS 9 5 6 8 9 6 6	\$11,662 \$8,342 \$7,133 \$6,530 \$5,069 \$3,794 \$3,287	\$11,662 \$8,342 \$7,133 \$7,169 \$5,069 \$3,794 \$3,526
Cold Escape Adonis Bay John Good Causedaveysaidso Gold Star Lambeau Just A Good Deal Slick Boat Monsterinthepaint	SIRE Artiscape If I Can Dream American Ideal Artiscape Artiscape Passailed Riverboat King Rock N Roll Heaven	STARTS 9 5 6 8 9 6 5 6 5 6 5	\$11,662 \$8,342 \$7,133 \$6,530 \$5,069 \$3,794 \$3,287 \$2,954	\$11,662 \$8,342 \$7,169 \$5,069 \$3,794 \$3,526
Cold Escape Adonis Bay John Good Causedaveysaidso Gold Star Lambeau Just A Good Deal Slick Boat Monsterinthepaint Heres Mud Inyour I	SIRE Artiscape If I Can Dream American Ideal Artiscape Artiscape Passailed Riverboat King Rock N Roll Heaven Dream Away	STARTS 9 5 6 8 9 6 5 2	\$11,662 \$8,342 \$7,133 \$6,530 \$5,069 \$3,794 \$3,287 \$2,954 \$2,925	\$11,662 \$8,342 \$7,133 \$7,169 \$5,069 \$3,794 \$3,526 \$4,603 \$3,783
Cold Escape Adonis Bay John Good Causedaveysaidso Gold Star Lambeau Just A Good Deal Slick Boat Monsterinthepaint Heres Mud Inyour I	SIRE Artiscape If I Can Dream American Ideal Artiscape Artiscape Passailed Riverboat King Rock N Roll Heaven	STARTS 9 5 6 8 9 6 5 6 5 6 5	\$11,662 \$8,342 \$7,133 \$6,530 \$5,069 \$3,794 \$3,287 \$2,954	\$11,662 \$8,342 \$7,133 \$7,169 \$5,069 \$3,794 \$3,526 \$4,603 \$3,783
Cold Escape Adonis Bay John Good Causedaveysaidso Gold Star Lambeau Just A Good Deal Slick Boat Monsterinthepaint Heres Mud Inyour I	SIRE Artiscape If I Can Dream American Ideal Artiscape Artiscape Passailed Riverboat King Rock N Roll Heaven Dream Away	STARTS 9 5 6 8 9 6 5 7	\$11,662 \$8,342 \$7,133 \$6,530 \$5,069 \$3,794 \$3,287 \$2,954 \$2,925 \$2,646	\$11,662 \$8,342 \$7,133 \$7,169 \$5,069 \$3,794 \$3,526 \$4,603 \$3,783
Cold Escape Adonis Bay John Good	SIRE Artiscape If I Can Dream American Ideal Artiscape Artiscape Passailed Riverboat King Rock N Roll Heaven Dream Away Artist Stena	STARTS 9 5 6 8 9 6 5 7	\$11,662 \$8,342 \$7,133 \$6,530 \$5,069 \$3,794 \$3,287 \$2,954 \$2,925 \$2,646	\$11,662 \$8,342 \$7,133 \$7,169 \$5,069 \$3,794 \$3,526 \$4,603 \$3,783 \$2,646
Cold Escape Adonis Bay John Good Causedaveysaidso Gold Star Lambeau Just A Good Deal Slick Boat Monsterinthepaint Heres Mud Inyour I Reademnweep HORSE	SIRE Artiscape If I Can Dream American Ideal Artiscape Artiscape Passailed Riverboat King Rock N Roll Heaven Dream Away Artist Stena County Fairs 2-Yea	STARTS 9 5 6 8 9 6 5 7 ar-Old Pacing	\$11,662 \$8,342 \$7,133 \$6,530 \$5,069 \$3,794 \$3,287 \$2,954 \$2,925 \$2,646	\$11,662 \$8,342 \$7,133 \$7,169 \$5,069 \$3,794 \$3,526 \$4,603 \$3,783 \$2,646
Cold Escape Adonis Bay John Good Causedaveysaidso Gold Star Lambeau Just A Good Deal Slick Boat Monsterinthepaint Heres Mud Inyour I Reademnweep HORSE Kruella	SIRE Artiscape If I Can Dream American Ideal Artiscape Artiscape Passailed Riverboat King Rock N Roll Heaven Dream Away Artist Stena County Fairs 2-Yea	STARTS 9 5 6 8 9 6 6 5 2 7 ar-Old Pacing STARTS	\$11,662 \$8,342 \$7,133 \$6,530 \$5,069 \$3,794 \$3,287 \$2,954 \$2,925 \$2,646 Fillies CF EARNINGS	\$11,662 \$8,342 \$7,133 \$7,169 \$5,069 \$3,794 \$3,526 \$4,603 \$3,783 \$2,646
Cold Escape Adonis Bay John Good Causedaveysaidso Gold Star Lambeau Just A Good Deal Slick Boat Monsterinthepaint Heres Mud Inyour I Reademnweep HORSE Kruella In A Dream	SIRE Artiscape If I Can Dream American Ideal Artiscape Artiscape Passailed Riverboat King Rock N Roll Heaven Dream Away Artist Stena County Fairs 2-Yea SIRE American Ideal	STARTS 9 5 6 8 9 6 6 5 2 7 ar-Old Pacing STARTS 8	\$11,662 \$8,342 \$7,133 \$6,530 \$5,069 \$3,794 \$3,287 \$2,954 \$2,925 \$2,646 Fillies CF EARNINGS \$16,170	\$11,662 \$8,342 \$7,133 \$7,169 \$5,069 \$3,794 \$3,526 \$4,603 \$3,783 \$2,646 2014 EARNINGS \$20,324 \$5,742
Cold Escape Adonis Bay John Good Causedaveysaidso Gold Star Lambeau Just A Good Deal Slick Boat Monsterinthepaint Heres Mud Inyour I Reademnweep HORSE Kruella In A Dream Maya Scape	SIRE Artiscape If I Can Dream American Ideal Artiscape Artiscape Passailed Riverboat King Rock N Roll Heaven Dream Away Artist Stena County Fairs 2-Yea SIRE American Ideal If I Can Dream	\$\frac{\sqrt{STARTS}}{9} \\ \frac{\sqrt{S}}{\sqrt{S}} \\ \frac{6}{6} \\ \frac{6}{5} \\ \frac{2}{7} \\ \text{ar-Old Pacing STARTS} \\ \frac{8}{8} \\ \frac{7}{7} \end{ar-Old Pacing STARTS} \\ \frac{8}{7} \\ \frac{7}{7} \\ \frac{1}{7}	\$11,662 \$8,342 \$7,133 \$6,530 \$5,069 \$3,794 \$3,287 \$2,954 \$2,925 \$2,646 Fillies CF EARNINGS \$16,170 \$5,742	\$11,662 \$8,342 \$7,169 \$5,069 \$3,794 \$3,526
Cold Escape Adonis Bay John Good Causedaveysaidso Gold Star Lambeau Just A Good Deal Slick Boat Monsterinthepaint Heres Mud Inyour I Reademnweep HORSE Kruella In A Dream Maya Scape Just Settle	SIRE Artiscape If I Can Dream American Ideal Artiscape Artiscape Passailed Riverboat King Rock N Roll Heaven Dream Away Artist Stena County Fairs 2-Yea SIRE American Ideal If I Can Dream Kenneth J	STARTS 9 5 6 8 9 6 5 2 7 ar-Old Pacing STARTS 8 7 7	\$11,662 \$8,342 \$7,133 \$6,530 \$5,069 \$3,794 \$3,287 \$2,954 \$2,925 \$2,646 Fillies CF EARNINGS \$16,170 \$5,742 \$5,629	\$11,662 \$8,342 \$7,133 \$7,169 \$5,069 \$3,794 \$3,526 \$4,603 \$3,783 \$2,646 2014 EARNINGS \$20,324 \$5,742 \$5,629 \$5,495
Cold Escape Adonis Bay John Good Causedaveysaidso Gold Star Lambeau Just A Good Deal Slick Boat Monsterinthepaint Heres Mud Inyour I Reademnweep HORSE Kruella n A Dream Maya Scape Just Settle Steuben Prime Time	SIRE Artiscape If I Can Dream American Ideal Artiscape Artiscape Artiscape Passailed Riverboat King Rock N Roll Heaven Dream Away Artist Stena County Fairs 2-Yea SIRE American Ideal If I Can Dream Kenneth J American Ideal	STARTS 9 5 6 8 9 6 6 5 2 7 ar-Old Pacing STARTS 8 7 7	\$11,662 \$8,342 \$7,133 \$6,530 \$5,069 \$3,794 \$3,287 \$2,954 \$2,954 \$2,925 \$2,646 Fillies CF EARNINGS \$16,170 \$5,742 \$5,629 \$4,968	\$11,662 \$8,342 \$7,133 \$7,169 \$5,069 \$3,794 \$3,526 \$4,603 \$3,783 \$2,646 2014 EARNINGS \$20,324 \$5,742 \$5,629 \$5,495 \$4,275
Cold Escape Adonis Bay John Good Causedaveysaidso Gold Star Lambeau Just A Good Deal Slick Boat Monsterinthepaint Heres Mud Inyour I Reademnweep HORSE Kruella In A Dream Maya Scape Just Settle Steuben Prime Time River Lady	SIRE Artiscape If I Can Dream American Ideal Artiscape Artiscape Passailed Riverboat King Rock N Roll Heaven Dream Away Artist Stena County Fairs 2-Yea SIRE American Ideal If I Can Dream Kenneth J American Ideal Passailed	STARTS 9 5 6 8 9 6 5 2 7 ar-Old Pacing STARTS 8 7 7 5 5	\$11,662 \$8,342 \$7,133 \$6,530 \$5,069 \$3,794 \$3,287 \$2,954 \$2,925 \$2,646 Fillies CF EARNINGS \$16,170 \$5,742 \$5,629 \$4,968 \$4,275	\$11,662 \$8,342 \$7,133 \$7,169 \$5,069 \$3,794 \$3,526 \$4,603 \$3,783 \$2,646 2014 EARNINGS \$20,324 \$5,742 \$5,629 \$4,275 \$3,740
Cold Escape Adonis Bay John Good Causedaveysaidso Gold Star Lambeau Just A Good Deal Slick Boat Monsterinthepaint Heres Mud Inyour I Reademnweep	SIRE Artiscape If I Can Dream American Ideal Artiscape Artiscape Passailed Riverboat King Rock N Roll Heaven Dream Away Artist Stena County Fairs 2-Yea SIRE American Ideal If I Can Dream Kenneth J American Ideal Passailed Riverboat King	STARTS 9 5 6 8 9 6 6 5 2 7 ar-Old Pacing STARTS 8 7 7 5 9	\$11,662 \$8,342 \$7,133 \$6,530 \$5,069 \$3,794 \$3,287 \$2,954 \$2,925 \$2,646 Fillies CF EARNINGS \$16,170 \$5,742 \$5,629 \$4,968 \$4,275 \$3,740	\$11,662 \$8,342 \$7,133 \$7,169 \$5,069 \$3,794 \$3,526 \$4,603 \$3,783 \$2,646 2014 EARNINGS \$20,324 \$5,742 \$5,629 \$5,495 \$4,275 \$3,740 \$3,585
Cold Escape Adonis Bay John Good Causedaveysaidso Gold Star Lambeau Just A Good Deal Slick Boat Monsterinthepaint Heres Mud Inyour I Reademnweep HORSE Kruella In A Dream Maya Scape Just Settle Steuben Prime Time River Lady Pan Nuit	SIRE Artiscape If I Can Dream American Ideal Artiscape Artiscape Artiscape Passailed Riverboat King Rock N Roll Heaven Dream Away Artist Stena County Fairs 2-Yea SIRE American Ideal If I Can Dream Kenneth J American Ideal Passailed Riverboat King Noble Ability	STARTS 9 5 6 8 9 6 6 5 2 7 ar-Old Pacing STARTS 8 7 7 5 9 7	\$11,662 \$8,342 \$7,133 \$6,530 \$5,069 \$3,794 \$3,287 \$2,954 \$2,925 \$2,646 Fillies CF EARNINGS \$16,170 \$5,742 \$5,629 \$4,968 \$4,275 \$3,740 \$3,587	\$11,662 \$8,342 \$7,133 \$7,169 \$5,069 \$3,794 \$3,526 \$4,603 \$3,783 \$2,646 2014 EARNINGS \$20,324 \$5,742 \$5,629

Leading Sires

The Agriculture and New York State Horse Breeding Development Fund is proud of the New York breeding program and the national as well as the international acclaim it has garnered.

In 2014, Art Major was the third national leading money winning sire of 2014 for all age pacers.

In 2004, Art Major began his stallion career in New York State. He has consistently produced some of the best horses to race in the United States. His foals have produced earnings in excess of \$77 million dollars.

Art Major is the sire of JK She'salady who just became the first 2-year-old female pacer in harness racing history to be named Horse of the Year. JK She'salady was undefeated in 12 races in 2014.

Rock N Roll Heaven who had his first NY-bred crop race this year saw them earn \$1,706,000 for the year.


While the pacing stallions have a tremendous depth of quality it is more than matched by the trotting sires.

That depth of quality reached an international level when Tumble Dust, a NY-sired 4-year-old trotter sired by Crazed won the prestigious Criterium Continental at Vincennes. He was an easy winner of the Danish Trotting Derby over the 1-15/16

mile distance in a race record 2:00.1f and has taken a mark of 1:53.2f over the mile at Jägersro.

In 2014 Conway Hall was New York's leading trotting sire and he was ranked number four as the national leading sire by average earnings per foal for 2 year olds in 2014 and ranked number five for national leading money winning sires of all age trotters for the year.

The following data reflects the success of the program by the increase in quality of New York bred horses and the stallions that stand in the state.





New York Sire Stakes Leading Sires

Pacing Stallions

<u>Stallion</u>	2-Year-Old Earnings	3-Year-Old Earnings	<u>Total NY</u> Earnings
Bettor's Delight	\$1,196,808	\$1,170,840	\$2,367,648
Art Major	\$932,799	\$983,155	\$1,915,954
American Ideal	\$470,853	\$1,055,418	\$1,526,271
Rock N Roll Heaven	\$859,705	*	\$859,705
If I Can Dream	\$144,774	\$294,428	\$439,202
Artiscape	\$119,527	\$233,464	\$352,991
Kenneth J	\$38,847	\$91,562	\$130,409
Village Jove	\$16,306	\$5,382	\$21,688
Passailed	\$9,454	\$11,957	\$21,411
Riverboat King	\$8,476	\$11,724	\$20,200

Trotting Stallions

<u>Stallion</u>	<u>2-Year-Old</u> Earnings	<u>3-Year-Old</u> Earnings	<u>Total NY</u> Earnings
Conway Hall	\$892,865	\$1,389,672	\$2,282,537
Crazed	\$686,366	\$890,101	\$1,576,467
Cash Hall	\$376,391	\$852,468	\$1,228,859
RC Royalty	\$529,161	\$256,429	\$785,590
Credit Winner	\$423,740	\$345,111	\$768,851
Lucky Chucky	\$532,608	*	\$532,608
Malabar Man	\$99,525	\$32,593	\$132,118
Sand Vic	\$59,659	\$45,403	\$105,062
Big Apple Deli	\$16,851	\$22,392	\$39,243
Prayer I Am	\$36,048	*	\$36,048

^{*} First-Crop Sire

New York Trotting Sires Of 3-Year-Olds									
Horse	Earnings	Starters	Total Starts	1st	2nd	3rd	4th	5th	
Conway Hall	\$1,389,672	46	273	43	53	41	46	36	
Crazed	\$890,101	31	173	45	30	16	17	22	
Cash Hall	\$852,468	34	206	40	29	37	35	26	
Credit Winner	\$345,111	12	74	12	8	20	12	10	
RC Royalty	\$256,429	12	73	7	15	13	10	10	
CR Excalibur	\$49,968	5	27	3	6	7	5	2	
Sand Vic	\$45,403	12	60	6	8	11	17	15	
Malabar Man	\$32,593	4	26	5	2	3	2	4	
Big Apple Deli	\$22,392	6	32	4	8	5	6	3	
American Mike	\$15,388	1	8	0	0	0	2	2	
Conway Court	\$12,244	3	17	3	3	3	1	4	
Ilooklikemymom	\$9,928	4	21	2	2	7	3	0	
Armbro Barron	\$5,161	1	7	2	2	1	1	1	
Incredible Abe	\$5,004	2	9	1	5	3	0	0	
Diamond Goal	\$2,214	1	9	0	2	1	1	4	
River's Edge	\$1,683	1	4	0	0	1	1	1	
Turbonator	\$630	1	2	0	0	0	0	1	
Proud Kash	\$185	1	1	0	0	0	1	0	
Total Earned	\$3,936,573								

New York Pacing Sires Of 3-Year-Olds									
Horse	Earnings	Starters	Total Starts	1st	2nd	3rd	4th	5th	
Bettor's Delight	\$1,170,840	59	312	50	56	54	44	40	
American Ideal	\$1,055,418	46	213	35	40	28	33	31	
Art Major	\$983,155	47	243	42	37	41	39	40	
If I Can Dream	\$294,428	25	140	22	22	24	34	15	
Artiscape	\$233,464	13	74	21	19	8	10	8	
Kenneth J	\$91,562	12	55	9	8	9	15	11	
Noble Ability	\$16,847	4	23	6	3	5	3	3	
Passailed	\$11,957	4	31	7	5	7	4	3	
Riverboat King	\$11,724	3	10	6	1	1	1	0	
Teeth of the Dog	\$9,062	3	15	3	2	5	2	1	
Dream Away	\$7,363	5	13	2	1	5	1	0	
Artist Stena	\$6,554	3	21	1	6	5	4	2	
Village Jove	\$5,382	3	11	0	1	8	1	1	
Codyscoltfortyfive	\$4,938	1	4	1	0	1	1	1	
Heifetz Hanover	\$2,370	1	7	2	2	1	2	0	
Gemini Jason	\$1,582	2	8	0	0	4	2	1	
Cash Hall (P)	\$598	1	3	0	0	1	2	0	
Quality Of Life	\$549	1	4	0	1	1	0	1	
Lislea	\$488	1	1	0	1	0	0	0	
Total Earned	\$3,908,277								

	New York 1	Trotting	Sires of 2-Ye	ear-Olds				
Horse	Earnings	Starters	Total Starts	1st	2nd	3rd	4th	5th
Conway Hall	\$892,865	48	262	38	42	34	34	34
Crazed	\$686,366	31	173	26	37	37	22	17
Lucky Chucky	\$532,609	34	162	21	21	25	31	24
RC Royalty	\$529,161	23	152	19	22	28	24	21
Credit Winner	\$423,740	27	119	22	24	14	9	20
Cash Hall	\$376,391	19	103	29	13	16	21	13
Malabar Man	\$99,525	3	27	4	7	5	3	1
Sand Vic	\$59,659	11	44	6	8	9	10	7
Prayer I Am	\$36,048	3	18	4	2	2	1	6
Big Apple Deli	\$16,851	1	10	9	0	0	1	0
Sports Trophy	\$6,955	1	8	5	0	1	0	1
Proud Kash	\$6,102	1	6	1	4	0	0	1
Wrinkle In Time	\$5,863	1	7	2	3	0	1	0
Make It Hot	\$4,205	3	14	2	2	2	3	3
Conway Court	\$3,476	1	7	0	3	1	1	2
CR Excalibur	\$3,341	3	8	1	0	1	2	2
Imperial Angus	\$2,268	2	6	0	1	2	2	1
Total earned	\$3,685,425							

New York Pacing Sires Of 2-Year-Olds								
Horse	Earnings	Starters	Total Starts	1st	2nd	3rd	4th	5th
Bettor's Delight	\$1,196,808	53	262	44	51	44	40	34
Art Major	\$932,799	56	237	32	34	38	34	33
Rock N Roll Heaven	\$859,705	49	207	37	29	29	30	24
American Ideal	\$470,853	42	183	37	20	29	27	22
If I Can Dream	\$144,774	16	84	12	13	16	14	12
Artiscape	\$119,527	10	73	12	19	11	11	10
Kenneth J	\$38,847	12	49	9	6	5	8	11
Village Jove	\$16,306	3	13	1	3	2	2	1
Passailed	\$9,454	3	15	6	1	5	0	2
Riverboat King	\$8,476	3	18	3	7	3	2	2
Quality Of Life	\$4,295	3	15	6	1	5	0	2
Dream Away	\$3,783	1	5	2	0	0	1	1
Noble Ability	\$3,587	1	7	1	3	2	1	0
Artist Stena	\$3,364	2	9	0	1	3	4	1
Teeth of the Dog	\$3,300	1	6	3	2	0	0	0
Totally Western	\$1,646	1	3	0	0	0	1	1
San Gimignano	\$683	1	2	0	1	1	0	0
Total Earned	\$3,818,206							

Leading Money Winning Sires in 2014 2-Year-Old Trotters

Sire Name	Foals	Starters	Earnings
MUSCLE HILL	82	45	2,049,551
EXPLOSIVE MATTER	81	47	1,972,044
DONATO HANOVER	102	61	1,869,096
CANTAB HALL	71	49	1,596,548
MUSCLE MASSIVE	85	59	1,580,916
CONWAY HALL	75	55	1,532,280
ANDOVER HALL	99	59	958,678
KADABRA	103	56	947,375
DEWEYCHEATUMNHOWE	79	43	845,226
CRAZED	70	41	799,946
MUSCLE MASS	90	52	758,337
MUSCLES YANKEE	1	33	736,868
LUCKY CHUCKY	84	48	724,621
YANKEE GLIDE	72	45	664,324
SWAN FOR ALL	77	37	651,672
CREDIT WINNER	59	37	593,794
RC ROYALTY	35	24	581,290
CHIP CHIP HOORAY	53	47	571,298
NEELY DUNN	31	16	542,247
SJ'S CAVIAR	72	31	517,776

NY Sires in Bold

Leading Money Winning Sires in 2014 2-Year-Old Pacers

Sire Name	Foals	Starters	Earnings
ART MAJOR	92	75	2,289,442
SPORTSWRITER	154	106	2,258,760
BETTOR'S DELIGHT	115	83	1,963,565
WELL SAID	100	67	1,842,409
WESTERN IDEAL	50	34	1,746,873
ROCK N ROLL HEAVEN	103	73	1,704,224
DRAGON AGAIN	85	52	1,339,657
ROCKIN IMAGE	107	71	1,337,768
AMERICAN IDEAL	85	60	1,303,332
SOMEBEACHSOMEWHERE	67	54	1,234,482
WESTERN TERROR	103	71	1,114,215
ROCKNROLL HANOVER	133	84	1,027,849
SPORTSMASTER	61	40	938,812
FEELIN FRISKIE	54	44	937,322
MACH THREE	108	52	711,635
PANSPACIFICFLIGHT	124	64	694,411
PONDER	30	14	639,422
YANKEE CRUISER	40	26	542,479
MCARDLE	37	25	530,846
JEREME'S JET	125	66	481,397

NY Sires in Bold

Leading Money Winning Sires in 2014 3-Year-Old Trotters

Sire Name	Foals	Starters	Earnings
CANTAB HALL	71	51	4,211,561
DONATO HANOVER	115	56	3,191,120
MUSCLE HILL	81	47	2,811,041
ANDOVER HALL	54	39	2,373,286
EXPLOSIVE MATTER	96	58	2,080,698
CONWAY HALL	78	59	2,056,787
MUSCLE MASS	94	64	1,914,889
KADABRA	118	81	1,875,976
ANGUS HALL	88	50	1,416,407
CRAZED	85	53	1,397,109
JAILHOUSE JESSE	100	67	1,355,589
MUSCLES YANKEE	75	44	1,238,719
CASH HALL	60	39	1,129,691
YANKEE GLIDE	83	45	1,122,847
BROADWAY HALL	65	43	1,062,685
MAJESTIC SON	22	17	1,011,699
SWAN FOR ALL	87	40	930,581
DEWEYCHEATUMNHOWE	86	48	912,381
SJ'S CAVIAR	72	41	742,492
GLIDEMASTER	71	38	595,912

NY Sires in Bold

Leading Money Winning Sires in 2014 3-Year-Old Pacers

Sire Name	Foals	Starters	Earnings
SOMEBEACHSOMEWHERE	118	105	6,176,676
ART MAJOR	106	87	3,911,677
WELL SAID	102	86	3,619,821
AMERICAN IDEAL	92	77	3,548,569
BETTOR'S DELIGHT	123	103	3,438,564
ROCKNROLL HANOVER	149	114	3,243,912
ALWAYS A VIRGIN	111	74	2,893,035
SHADOW PLAY	111	86	2,562,866
MCARDLE	49	42	2,446,753
WESTERN TERROR	120	85	2,193,773
MACH THREE	94	79	2,149,173
WESTERN IDEAL	72	53	1,556,558
SAND SHOOTER	110	75	1,375,943
ALLAMERICAN NATIVE	60	46	1,300,309
ART OFFICIAL	84	58	1,272,447
REAL DESIRE	57	40	1,271,857
IF I CAN DREAM	95	64	1,250,774
FEELIN FRISKIE	35	30	1,232,771
BADLANDS HANOVER	107	79	1,092,359
DRAGON AGAIN	74	59	1,067,654

NY Sires in Bold

Leading Sires Average Earnings per foal in 2014

*minimum 15 registered foals in 2012

2-Year-Old Trotters

Sire Name	2012 Foals	Starters	Earnings	Average Earnings
MUSCLE HILL	82	45	2,049,551	24,995
EXPLOSIVE MATTER	81	47	1,972,044	24,346
CANTAB HALL	71	49	1,596,548	22,487
CONWAY HALL	75	55	1,532,280	20,430
TAURUS DREAM	27	12	510,640	18,913
MUSCLE MASSIVE	85	59	1,580,916	18,599
DONATO HANOVER	102	61	1,869,096	18,324
NEELY DUNN	31	16	542,247	17,492
RC ROYALTY	35	24	581,290	16,608
AIRZOOM LINDY	20	8	301,394	15,070
MUSCLES YANKEE	51	33	736,868	14,448
CR COMMANDO	18	11	236,456	13,136
CASH HALL	31	20	391,579	12,632
PILGRIMS TAJ	29	18	364,482	12,568
CRAZED	70	41	799,946	11,428
BROADWAY HALL	30	24	341,239	11,375
CHIP CHIP HOORAY	53	47	571,298	10,779
DEWEYCHEATUMNHOWE	79	43	845,226	10,699
LEAR JETTA	23	13	237,612	10,331
CREDIT WINNER	59	37	593,794	10,064

NY Sires in Bold

Leading Sires Average Earnings per foal in 2014

*minimum 15 registered foals in 2012

2-Year-Old Pacers

Sire Name	2012 Foals	Starters	Earnings	Average Earnings
WESTERN IDEAL	50	34	1,746,873	34,937
THIRD STRAIGHT	15	9	404,620	26,975
ART MAJOR	92	75	2,289,442	24,885
PONDER	30	14	639,422	21,314
RIGGINS	22	18	450,150	20,461
SOMEBEACHSOMEWHERE	67	54	1,234,482	18,425
WELL SAID	100	67	1,842,409	18,424
FEELIN FRISKIE	54	44	937,322	17,358
BETTOR'S DELIGHT	115	83	1,963,565	17,074
ROCK N ROLL HEAVEN	103	73	1,704,224	16,546
DRAGON AGAIN	85	52	1,339,657	15,761
SPORTSMASTER	61	40	938,812	15,390
AMERICAN IDEAL	85	60	1,303,332	15,333
SPORTSWRITER	154	106	2,258,760	14,667
MCARDLE	37	25	530,846	14,347
YANKEE CRUISER	40	26	542,479	13,562
ROCKIN IMAGE	107	71	1,337,768	12,503
WESTERN TERROR	103	71	1,114,215	10,818
DAVE PANLONE	19	8	181,062	9,530
WESTERN MAVERICK	25	18	236,793	9,472

NY Sires in Bold

Leading Sires Average Earnings per foal in 2014

*minimum 15 registered foals in 2011

3-Year-Old Trotters

Sire Name	2011 Foals	Starters	Earnings	Average Earnings
CANTAB HALL	71	51	4,211,561	59,318
MAJESTIC SON	22	17	1,011,699	45,986
ANDOVER HALL	54	39	2,373,286	43,950
MUSCLE HILL	81	47	2,811,041	34,704
DONATO HANOVER	115	56	3,191,120	27,749
CONWAY HALL	78	59	2,056,787	26,369
VICTORY SAM	18	13	392,264	21,792
EXPLOSIVE MATTER	96	58	2,080,698	21,674
SOUTHWIND BREEZE	19	9	411,430	21,654
CREDIT WINNER	25	13	519,806	20,792
MUSCLE MASS	94	64	1,914,889	20,371
CASH HALL	60	39	1,129,691	18,828
RC ROYALTY	27	15	451,862	16,736
MUSCLES YANKEE	75	44	1,238,719	16,516
CRAZED	85	53	1,397,109	16,437
BROADWAY HALL	65	43	1,062,685	16,349
ANGUS HALL	88	50	1,416,407	16,096
KADABRA	118	81	1,875,976	15,898
FULL COUNT	19	9	287,023	15,106
VALLEY VICTOR	25	15	373,652	14,946

NY Sires in Bold

Leading Sires Average Earnings per foal in 2014

*minimum 15 registered foals in 2011

3-Year-Old Pacers

Sire Name	2011 Foals	Starters	Earnings	Average Earnings
SOMEBEACHSOMEWHERE	118	105	6,176,676	52,345
MCARDLE	49	42	2,446,753	49,934
AMERICAN IDEAL	92	77	3,548,569	38,571
ART MAJOR	106	87	3,911,677	36,903
WELL SAID	102	86	3,619,821	35,488
FEELIN FRISKIE	35	30	1,232,771	35,222
BETTOR'S DELIGHT	123	103	3,438,564	27,956
PONDER	16	9	424,951	26,559
ALWAYS A VIRGIN	111	74	2,893,035	26,063
SHADOW PLAY	111	86	2,562,866	23,089
MACH THREE	94	79	2,149,173	22,864
TELL ALL	43	22	968,556	22,525
REAL DESIRE	57	40	1,271,857	22,313
ROCKNROLL HANOVER	149	114	3,243,912	21,771
ALLAMERICAN NATIVE	60	46	1,300,309	21,672
WESTERN IDEAL	72	53	1,556,558	21,619
WESTERN TERROR	120	85	2,193,773	18,281
NEUTRALIZE	15	12	271,336	18,089
FOUR STARZZZ SHARK	52	38	896,450	17,239
VORACIOUS HANOVER	16	12	259,622	16,226

NY Sires in Bold

Leading Money Winning Sires in 2014 All Age Trotters

Sire Name		Foals	Starters	Earnings
CANTAB HALL	626	229		9,127,020
KADABRA	750	263		6,613,047
DONATO HANOVER	419	169		6,522,873
ANDOVER HALL	844	206		6,395,139
CONWAY HALL	1234	238		5,743,630
ANGUS HALL	1392	251		5,152,621
MUSCLE HILL	163	92		4,860,592
YANKEE GLIDE	1120	215		4,557,613
CREDIT WINNER	932	187		4,497,759
EXPLOSIVE MATTER	177	105		4,052,742
MUSCLES YANKEE	1328	178		3,981,372
SJ'S CAVIAR	924	194		3,961,971
MUSCLE MASS	268	164		3,543,936
CASH HALL	339	136		3,464,529
CRAZED	249	136		3,178,876
BROADWAY HALL	625	165		3,144,708
JAILHOUSE JESSE	511	192		3,120,971
DEWEYCHEATUMNHOWE	257	125		2,837,442
MAJESTIC SON	166	86		2,537,511
REVENUE S	328	68		2,325,428

^{*}Foals of Racing Age (2-14)

NY Sires in Bold

Leading Money Winning Sires in 2014 All Age Pacers

Sire Name		Foals	Starters	Earnings
BETTOR'S DELIGHT	1102	488		14,594,240
ROCKNROLL HANOVER	888	445		12,892,123
ART MAJOR	905	388		11,418,920
SOMEBEACHSOMEWHERE	309	241		11,161,491
MACH THREE	891	403		10,421,095
DRAGON AGAIN	1172	375		9,683,024
AMERICAN IDEAL	493	306		9,519,819
WESTERN TERROR	786	385		9,143,209
WESTERN IDEAL	944	288		8,694,505
CAMLUCK	1538	356		6,605,385
MCARDLE	504	214		6,170,010
YANKEE CRUISER	558	200		5,820,546
REAL DESIRE	768	264		5,469,965
WELL SAID	202	153		5,462,230
THE PANDEROSA	1172	275		5,445,325
ALWAYS A VIRGIN	281	177		4,996,871
ARTISCAPE	1244	270		4,882,566
BADLANDS HANOVER	988	281		4,246,909
CAM'S CARD SHARK	1326	267		4,178,152
JEREME'S JET	443	236		3,847,986

^{*}Foals of Racing Age (2-14)

NY Sires in Bold

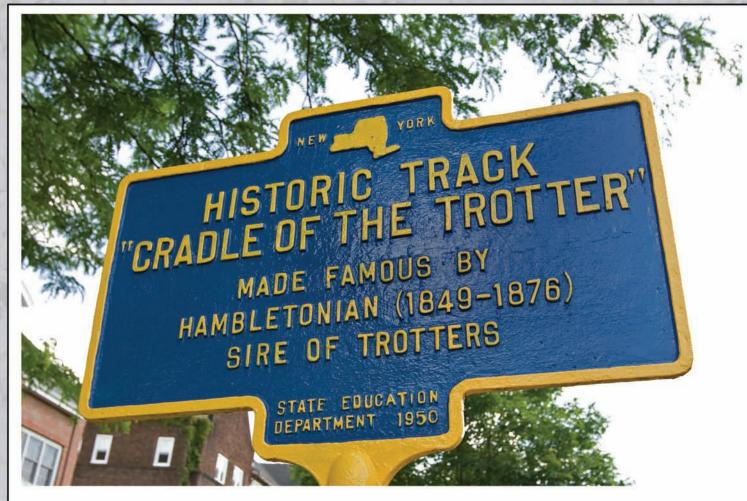
Leading Money Winning Sires in 2014

All Age Trotters

Sire Name	Earnings
1. CANTAB HALL	\$ 9,127,020
2. KADABRA	\$ 6,613,047
3. DONATO HANOVER	\$ 6,522,873
4. ANDOVER HALL	\$ 6,395,139
5. CONWAY HALL	\$ 5,743,630
6. ANGUS HALL	\$ 5,152,621
7. MUSCLE HILL	\$ 4,860,592
8. YANKEE GLIDE	\$ 4,557,613
9. CREDIT WINNER	\$ 4,497,759
10. EXPLOSIVE MATTER	\$ 4,052,742

All Age Pacers

Sire Name	Earnings
1. BETTOR'S DELIGHT	\$ 14,594,240
2. ROCKNROLL HANOVER	\$ 12,892,123
3. ART MAJOR	\$ 11,418,920
4. SOMEBEACHSOMEWHERE	\$ 11,161,491
5. MACH THREE	\$ 10,421,095
6. DRAGON AGAIN	\$ 9,683,024
7. AMERICAN IDEAL	\$ 9,519,819
8. WESTERN TERROR	\$ 9,143,209
9. WESTERN IDEAL	\$ 8,694,505
10. CAMLUCK	\$ 6,605,385



Goshen Historic Track boasts over 175 years of sporting tradition. The famous half-mile oval has hosted some of the greatest standardbreds including Messenger, after whom the great oak tree at the head of Historic Track's stretch run is named.

Goshen Historic Track is the oldest active trotting track in the world. It was the first half-mile track to host a sub two-minute mile (Greyhound's 1:59 ¾ in 1937), the first track in New York State to have pari-mutuel betting and the first half-mile track to join the Grand Circuit in 1911. The Historic Track is certainly one reason why Goshen and the surrounding area are known as "The Cradle of the Trotter".

In 1979 the reins of responsibility passed to a new group, **Goshen Historic Track**, Inc., a non-profit organization dedicated to the preservation of Historic Track as a working facility for horsemen from all over the region as well as a cultural, convention, concert, and community center for the people of Goshen and the surrounding Orange County.

In 1966, the National Park Service designated Historic Track as a Registered Historic Landmark. The Track was the first of only two sporting sites in America to be so designated. Churchill Downs received a similar distinction 22 years later in 1988. The Track looks to the future when its grandstand will be filled with not only racing fans but concert goers, craft exhibitors, and people from all over the area who just want to relax and enjoy the setting.

Goshen Historic Track is unique. It stands alone as an entity that combines the best of the old with the prospects of the new, the glories of the past with the promise of the future, tradition with innovation. At Historic Track the future is more than just "now," it is today and tomorrow.

Goshen Historic Track | 44 Park Place • Goshen, NY • 10924 « 845-294-5333